

# INTERNATIONAL SNOWMOBILE RACING

1527 North Railroad Street Eagle River, WI 54521

262-335-2401

# VINTAGE OVAL 2024-2025

#### VERIFICATION AND CONTROL

These GENERAL RULES apply to all types of ISR racing sanctions and all classes unless so noted. All participants, racers and crewmembers are required to be fully aware of these regulations and must abide by them.

The rules for competition are intended only as a guide for the conduct of the sport in a uniform manner from region to region.

Safety rules and guidelines contained herein are of utmost importance. All participants must be concerned with safety and be familiar with these rules and guidelines. However, ISR does not warrant, guarantee, or ensure safety even if the rules are enforced and/or adhered to. Moreover, each participant in competition has the responsibility to assess the safety aspects of the facilities and conditions and must assume the risk of competition.

#### MANDATORY EMERGENCY VEHICLE

- 1. A properly licensed and equipped emergency vehicle (i.e., rescue vehicle or ambulance) must be at the race site to transport injured persons to an appropriate hospital. This vehicle shall have all emergency equipment. Contract arrangements must be made to have a transport situation ambulance on site if a transport is made. Many tracks are now using a track owned ambulance for on-site work. Many times, these vehicles are not certified for transport of patients on the highway. Arrangements must be made for a certified transport ambulance to make the actual patient transport. Racing must not be allowed without an ambulance on the grounds.
- 2. If an event is located at a ski hill facility and it has qualified ski patrol personnel (Paramedics ALS) and an onsite room fully equipped as an ambulance would be it can be substituted for the actual vehicle. When The terrain and driving distance by ambulance makes it advantages to use a prearranged air ambulance this method can be used to transport injured persons to an appropriate hospital after stabilization by Ski Patrol personnel. (Paramedics ALS) CLARIFICATION: This applies to events with extended travel distances for transport, or possible difficult travel by ambulance. The facility must be manned during racing hours, with ALS -Paramedic grade personnel. Trained staff and appropriate transport equipment must be at the ready to transport victims from the racecourse, hill, mountain, or natural ice racetrack.

# **RULE SUPPLEMENTS**

- 1. Rule supplements, additions or corrections shall be announced on the official website. Upon such an announcement the rule changes become effective and enforceable.
- 2. Telephonic race rules conference calls will be followed up with an information letter to the affected affiliates.
- 3. After a rules meeting, any request to reconsider a new rule requires a majority vote of the rules committee to approve a revote. Then, a ¾ majority is also required to change the rule.

#### **CLASS DIVISIONS**

- 1. All class entries will not discriminate based on sex. Any qualified member may participate in the approved classes offered in any sanctioned event.
- 2. A snowmobile will be allowed to race in its respective displacement, or designated performance class, and any larger displacement or performance class, except as noted in specific sections.

### JUNIOR CLASS RACING

# NOTICE

Parents or guardians who knowingly enter a Transition class, Junior Class, Junior I, Junior II, Junior I Sprint, Junior II Sprint, F-500 Junior I, F-500 Junior II driver who is not of the legal age to compete in the specific class, will be subject to a \$500.00 fine and one year suspension.

The driver also may be given a one-year suspension.

Affiliates who through negligence or not having an approved advancement system allow drivers under the age of 18 years of age to enter adult classes with out being certified through the advancement process may be fined \$500 and possible loss of affiliation rights.

# Advancement Procedure.

- 1. No minors may enter adult classes until the age of 18, or if approved by the Advancement Procedure which is available starting at 14 years of age. You must be 16 years of to compete in a Pro class.
- 2. Each involved affiliate of the same discipline (example Oval Sprint) must either provide a qualification process, or declare to ISR they will observe other affiliates of the same discipline's advanced rider list. Affiliates with a qualified advancement program have the right to determine advancement of candidates as they see fit. Qualifying with one affiliate does not qualify the youth driver for all affiliates.
- 3. Affiliates may honor another affiliates advancement. Driver must present copies of the advancement prior to registration.

#### **AFFILIATE RESPONSIBILITIES**

- Before an affiliated sanctioning body may advance Junior drivers, it must have a bona fide junior program. The affiliate's Junior Competition committee /Representative is responsible for verifying a Junior's driving ability.
- 2. Junior competitors shall be required to perform practice laps/runs from time to time to allow race officials to observe their progress in learning the handling skills required to advance.
- 3. Junior advancement is at the discretion of the driver's classification committee and can be reviewed at any time. The committee has the authority to advance, demote or deny advancement to any driver. The decisions of the classification committee are final.
- 4. The affiliate board/driver classification committee will not advance drivers until all DRIVER/PARENTAL RESPONSIBILITIES have been fulfilled and all completed and signed documents are on file.

# **DRIVER / PARENTAL RESPONSIBILITIES**

WHEN AN ISR COMPETITOR REACHES THE AGE OF 14 YEARS AND QUALIFIES FOR JUNIOR COMPETITION, HE/SHE MAY BE ADVANCED UP TO THE NEXT LEVEL, BUT ONLY AFTER FULLFILLING ALL REQUIREMENTS BELOW:

(SEE ADVANCEMENT FLOW CHART FOR SPECIFIC CLASSES IN JUNIOR COMPETITION SECTION).

- 1. A Junior competitor must compete in at least one entire event in a given class before becoming eligible for advancement.
- 2. Before a Junior may advance to a senior class, he/she must meet the Junior advancement requirements established by the affiliate's board/driver advancement committee.
- 3. He/she must petition the affiliate's board, in writing, requesting that he/she be allowed to advance.
- 4. The request for advancement must be accompanied by all new consent and release forms (as specified above).
- 5. The request must be approved in writing by the affiliate board to advance.
- 6. Before advancing to a Pro Division class, the Junior must be at least 16 years of age.
- 7. Parents may request for their child to stay in a lower class if they feel the driver needs more experience to develop track and driving skills. For Advancement application Click here.

#### **REGISTRATION AND ENTRY**

- 1. WAIVER FORMS ARE MANDATORY FOR ALL PERSONNEL IN SECURED AREAS (paddock, staging and track).
- 2. Driver must have registered at race headquarters and signed a waiver before any runs are made (practice or racing). No one, except officially entered drivers may ride or practice on any racecourse on the day of the event.
- 3. No refunds of entry or other fees will be made at sanctioned events after registration is closed, unless the event is cancelled or rescheduled by a ruling of the Race Director, after which time fees will be returned or advanced to the next event in the series.
- 4. Any competitor who pays for race entry or organization membership with a check or credit card is responsible for the payment of all charges should the bank or other institution fail to remit for whatever reason.
- 5. Drivers who fail to complete payment for entry fees are subject to discipline prescribed by the ISR affiliate. Drivers may be suspended for a period of one year from the date on which the debt is paid.
  - a. If the participant stops payment on check or credit card, participant gives up the right to protest or appeal until full payment is made.
  - b. Participants who pass NSF checks must pay entry and prescribed fees in full before the next race or within 30 days, whichever is sooner.
- 6. Insurance fees are not refundable.
- 7. Regional service charges or insurance surcharges are not considered part of entry fee maximums.
- 8. Gate admission fees for driver and crewmembers will be regulated on a regional basis.
- 9. The order of events will be regulated on a regional basis.
- 10. The maximum number of classes a driver can enter per day will be regulated on a regional basis.
- 11. Any class or event can be eliminated when there are less than two (3) official entries at the close of registration.
- 12. All participants in events must be fully familiar with the rules and regulations, plus such rules by Race Promoters that may be specifically applied to any event.

#### **DRIVER AND SNOWMOBILE**

- 1. A driver and his snowmobile (chassis and engine) shall be considered a unit and once the class has begun, neither will be substituted. If a driver qualified on a snowmobile, both must be in the same final event of the class and/or event.
- 2. Engine parts may be replaced during the event, except for the crankcase and crankshaft, which may not be replaced.

#### **SPONSOR IDENTIFICATION**


- 1. Anytime the sanctioning organization or sanctioned event has a sponsorship, all members and promoters must meet sponsorship requirements, if drivers' number system is not compromised.
- 2. Recommended size for any sponsor's required emblem should not exceed sixteen (16) square inches on the front and twenty-four (24) square inches on the back of the driver's uniform.

# **DRIVER IDENTIFICATION**

- 1. There will be an automatic suspension for drivers who race under another driver's number.
- 2. All drivers will wear their issued bib or a facsimile thereof. Drivers will be required to keep the snowmobile numbers and drivers' body back numbers in a legible condition. Drivers must either wear a bib with their name and number for the event or their number built into the upper body outer garment worn during competition. Numbers are to be 8 inches high with a one- inch width. Name letters are to be 2 inches high with a 3/8" width.

#### snowmobile IDENTIFICATION

- 1. The driver's assigned competitive number must be displayed on both sides of snowmobile hood. The number must be a minimum of six (6) inches high, 3/4 inches wide and be displayed in contrasting colors.
- 2. These numbers must be displayed on the snowmobile in a permanent manner before being allowed to race (see illustration).



# PRE-RACE SAFETY INSPECTION

- 1.ANY ENTRY IS SUBJECT TO INSPECTION AT ANY TIME UPON REQUEST BY THE RACE DIRECTOR OR TECHNICAL DIRECTOR.
- 2. Pre-race safety inspections are mandatory at all races. Passing a pre-race safety inspection is no guarantee that a snowmobile complies with all rules for the event. Affiliates may allow prerace safety inspections to be conducted at the first race of a series and allow the sled to compete in subsequent events in the series without reinspection if on track records indicate no evidence of crashes during competition.
- 3. Only snowmobiles having passed pre-race inspection will be allowed on the racetrack.
- 4. All aspects of modification are contingent on safety inspection by the Technical Director. The Technical Director may remove any snowmobile from competition that does not meet safety requirements.
- 5. Damaged or broken safety equipment (not including tether switch) not detected during a race is not grounds for disqualification after completion of that race unless black-flagged during the race in question.

# **MANDATORY TEARDOWN**

- 1. Regardless of snowmobile equipment passing prior inspections, compliance with the rules must be made at the post-race inspection.
- 2. Once a snowmobile has completed registration to race it may be inspected at any time.
- 3. Tech Director will select the snowmobiles for mandatory teardown and inspection. Drivers will take their snowmobiles directly to Tech after completing the race. The snowmobile must remain in Tech until released by the Tech Director or a designated member of the Tech staff.
- 4. Driver and/or driver's mechanic will perform teardown to point required by the Technical Director.
- 5. Any driver not reporting to Tech or refusing teardown will be disqualified.
- 6. Inspected snowmobiles will not be reassembled by the inspection group.
- 7. Driver and/or driver's mechanics will be the only two (2) people allowed with the snowmobile in the inspection area.
- 8. The sanctioning organization assumes no responsibility for impounded snowmobiles.

# **SEALS**

1. Drivers will allow the installation of a seal or seals on the engine and/or body of their racing snowmobiles. To change the seal, mutilate it or try to break it, or re-use it, during the weekend or event where it is installed without the consent of the Race Director, could result in the responsible driver being called before the disciplinary committee for strict discipline. Accidental breakage of the seal must be reported to the Race Director immediately. Drivers/sled owners will provide and preform the required drilling of fasteners, or engine block tabs for the Tech inspector to seal the unit with a uniform wire/lead seal or other device. Sleds within a series may be sealed by other methods, acrylic torque paint, specialty seals, or digital photos of specific items. Affiliates do not have to honor other affiliates seals.

#### **PROTESTS**

- 1. All formal protests must be made in writing, by a driver, in competition at the event, from the class in question, on a formal protest form, accompanied by a cash protest fee (protest fee may vary by region or circuit) two hundred and fifty dollars (\$250.00) recommended.
- 2. When the official protest is made with the fee, the item to be protested must be stated (a general protest will not be accepted), teardown will not be complete until protest is found to be valid or proven unwarranted. If the protest is valid, the fee will be returned to the protester. If the protest is invalid, the fee will be given to the protested snowmobile owner for the inconvenience (to be accomplished before the snowmobiles are released from teardown).
- 3. There is no need for formal protests in the case of driving infractions during an event. Reports of such alleged infractions should be made to the Race Director, who in turn will request a report from the flagman or assigned official on the course.
- 4. Race Director has the authority to determine the validity of a protest.
- 5. No protests/appeals will be accepted that refer to a Race/Technical Director's judgement or decision.
- 6. It shall not be possible to protest or appeal technical inspection equipment, manual /electronic scoring, or manual/electronic timing equipment.
- 7. Protests must be filed within thirty (30) minutes following the completion of the daily event or within thirty minutes following the official announcement of results for the class in question whichever occurs first. Race directors have the authority to increase the time to file a protest for a competitor but may not shorten the time allowed.
- 8. Properly filed protests must be addressed by sanctioning body before finalizing class results. ISR must be informed of the protest in writing immediately after the protest is filed. Electronic method of communication preferred.

#### **APPEALS PROCESS**

The following appeals process shall be applicable for all ISR affiliates and will be the binding operational guide and procedure statement for all affiliates. For any Affiliate that has an internal Appeals Process, the process will only apply to operations inside the association or company and will not have any bearing on race rule interpretation, infractions, misconduct, or other situations that may arise from race activity.

# **TECHNICAL INFRACTIONS**

Driver or team are found in non-compliance with the rules concerning fuel, sled construction, specific dimensions, materials used, or components used not conforming to the rules for each specific class, the following will be the procedure.

Tech Director or Race Director determines infraction and makes the appropriate decision considering the gravity of the offence. The Director may:

- a. Verbally warn driver or team.
- b. Disqualify driver from event for the class specified.
- c. Disqualify driver from all events entered in days competition.
- d. Fine driver, if affiliate has a fine process in place in the affiliates bylaws or published operational guide, and the fine system is published in their membership documents.
- e. Suspend driver or team for season.

# **ON TRACK INFRACTIONS**

Race Director determines infraction and makes the appropriate decision considering the gravity of the offence. The Director may:

- a. Verbally warn driver or team.
- b. Disqualify driver from event for the class specified.
- c. Disqualify driver from all events entered in days competition.
- d. Fine driver, if affiliate has a fine process in place in the affiliates bylaws or published operational guide, and the fine system is published in their membership documents.
- e. Suspend driver or team for season.

If the affected driver feels the decision is not correct, he/she may appeal the decision in the following manner.

- 1. The Appeal must be presented to the affiliate Race Director in writing using the ISR approved form available from the ISR web site. This form must be presented within 30 minutes of the announcement of the disqualification or penalty. Race directors have the authority to increase the time to file a protest for a competitor but may not shorten the time allowed. The Appeal must be accepted by the affiliate.
- 2. The affiliate must within 24 hours convene a meeting of the owner/ management/ officials of the affiliate and review the offense/ infraction. If the offense is upheld, the driver/team can request a further appeal to ISR and ask for a review by the rules group for the discipline. ISR has 5 days to conduct such review with the rules committee of the specific discipline.

If the Appeal is found valid, all points, money, prizes, etc. are returned/ awarded to the driver/team.

3. If the offense is upheld, the Affiliate and the Driver/team must inform ISR of the situation within 24 hours of the alleged infraction. ISR will then, within 5 working days conduct a review of the situation, convene the appropriate rule review group from the proper discipline/aspect and render a decision. The decision of this session is binding and has no further appeal.

Affiliates and Drivers must review the Chain of Custody and submission of components/ fuels/ design concepts presented for the Appeal. If the driver/team does not submit samples, exhibits, photos, etc. of the offending component or fuel, the appeal is considered void, and the penalty stands. If the Affiliate does not accept and submit samples, exhibits, photos, etc. of the offending component or fuel, the appeal is considered void, and the penalty is rescinded, and all prize money, awards and points are returned to the driver/team. There is no appeal of any type to this operational chain of evidence and procedure. The Operational Guideline and Appeals Forms are found here:

# **Download Appeal Forms Here**

# Race Operation Infractions <u>Click here</u> Rules Interpretation Issues <u>Click here</u> Business Operation Misconduct <u>Click here</u> <u>NOTICE</u>

Driver infractions/ disqualifications in drag racing, oval racing, Enduro racing, cross country racing, water cross racing, and speed run racing events will be forwarded to all ISR affiliates.

#### NOTICE

Drivers, promoters, or any personnel affiliated with ISR snowmobile events who are banned from racing or subject to other major penalties by one affiliate, having completed the hearing process, the decision shall be honored by all ISR affiliates in that discipline.

# **PRIZES AND AWARDS**

- 1. All prizes, awards and paybacks shall be presented to the official winners or their appointed representatives at the close of the event, unless specifically advertised otherwise as to the time and place of awards.
- 2. Drivers will not be required to attend award banquets, parties, ceremonies, etc., to receive prizes, awards, or pay-backs, although they are encouraged to cooperate as a courtesy to the promoter.

# PIT AND PADDOCK/STAGING AREA

- 1. Reasonable speeds will be observed in the pit and paddock area. All pit areas are caution zones where utmost in driver awareness is required.
- 2. Hot pit and staging areas are limited to drivers preparing to race and their pit crewmembers. Minimum age for pit crewmembers in these areas is 14 years old. All persons in these areas must have signed a release and waiver for the event.
- 3. There is no minimum age for people in paddock, pit parking and cold pit areas. It is recommended that people in these areas be required to sign a release and waiver.

### **TESTING, TUNE-UP, WARM-UP & PRACTICE**

1. Officials must provide proper supervision of the testing areas as well as adequate crowd control to prevent spectators or other persons from moving onto the area.

# **SUPPORT VEHICLES**

1. No unauthorized motorized vehicles will be allowed in the pit or staging area. Snowmobiles must return under their own power. Only disabled snowmobiles may be towed from the track.

# **DRIVER PROTECTIVE EQUIPMENT**

It is the responsibility of the racer to select protective equipment that will conform to ISR guidelines and provide adequate protection. Even though race rules committees and ISR develop guidelines, ISR does not endorse or guarantee specific products or manufacturers of protective equipment. Racers must rely on their own judgment in the selection of helmets and other apparel for protection and durability.

- 1. Regardless of driver apparel passing prior inspections, compliance with the rules must be made at post-race inspections.
- 2. No cameras or digital acquisition devises can be attached to any driver's helmet. This will be in effect anytime a race vehicle is on the track, whether it be a test, practice session, or in competition.
- 3. ISR strongly encourages all drivers in all disciplines / divisions to source helmets that continue to display High Vis Colors/International Orange that cover 75% for Oval Racing (Late Model and Vintage) and 50% for Snow Cross to prevent driver injuries during competitive events.
- 4. Full coverage helmets are mandatory. Helmets will be full protective coverage and carry the 2020 Snell Foundation Approval Code. Helmets carrying European Standard ECE 22.05 and 22.06 are also approved. This is also mandatory in the tune-up area. The helmet must be securely fastened at all times. Helmet must display original ECE, or Snell decal as provided by the manufacturer. Decals that are covered or eliminated will be cause for rejection of the helmet. Enclosed cockpit sled drivers must use a current automotive certified helmet meeting Snell SA specification. Competing with a helmet that is not the same as presented at safety inspection will result in disqualification.

For the 2025 season the helmet must have one of the following codes: Snell Foundation code 2020, ECE 22.05, or ECE 22.06 ONE YEAR NOTICE:

For the 2026 season helmets with ECE 22.05 certification will no longer be allowed.

- 5. For Oval Sprint, and Vintage Oval racing: At least one hundred forty-four (144) square inches of visible area on both the driver's front and back (upper body) will be blaze orange in color at all events. Jackets / Pullovers / Jerseys will be teched lying flat on the ground front and back. Gloves and clothing, along with at least above ankle leather boots are mandatory (above ankle boot must have a minimum of 6 inches of leather above the ankle).
- 6. Eye protection mandatory; facemasks may be required at the starting line at the discretion of the Race Director. If corrective lenses are required to drive a motor vehicle, the driver will also be required to wear them when racing.
- 7. Hearing protection is mandatory in all non-stock classes in all types of competition. Recommended for all stock class competition.
- 8. The use of upper body protection equipment is mandatory, except for enclosed cockpits. The upper body protection must cover all body areas shown in illustration. It will protect the driver in mid-body and back areas and be capable of resisting penetration and dissipating force of impacts while absorbing the shock of most blows. Typical motocross vests do not meet this rule. Competing with upper body protection that is not the same as presented at safety inspection will result in disqualification.



# Must have these 4 things

Chest Protection
Back Protection
Shoulder pads
Kidney protection

Optional Arm Pads

# ISR requirements

The upper body protection must cover all body areas shown in illustration. It will protect the driver in mid-body and back areas and be capable of resisting penetration and dissipating force of impacts while absorbing the shock of most blows. Typical motocross vests do not meet this rule.







- 9. Shin and knee guards are mandatory. Shin and knee guards will be worn on both legs. The shin guard must extend from the instep to above the kneecap and be constructed of an impenetrable material. Competing with shin and knee guards that are not the same as presented at safety inspection will result in disqualification.
- 10. Upper Arm Pads and Elbow pads are highly recommended in all forms of racing.
- 11. Neck bracing is driver preference and is not required.
- 12. Drivers, crew members, team owners, staff, and support people may not be physically on the race surface at any time once an event has started. This includes walking the track to inspect for changing track conditions and other concerns. Anyone doing so will be penalized at the race director's discretion. Penalties may range from a verbal warning to ejection from the facility.
- 13. Starting in the 2025 season an Orange LED light affixed to a drivers helmet is highly recommended. The light shall be a constant display, no flashing or strobe effect. Recommended fastening will be attaching to the goggle strap, or a separate elastic strap of similar dimensions. Helmets manufactured with a rear facing light will also be allowed. (Only displaying a orange solid LED display). Methods of installation that cause physical attachment to the helmet are highly discouraged
- 14. Leather suits or ballistic nylon suits: See specific requirements in various disciplines. Strongly suggested in all oval competition.

# GENERAL COMPETITION

#### **FLAG RULES**

- 1. There shall be a meeting between the flagman or his representative and corner flagmen prior to the start of a race so there is a definite understanding concerning the use of the corner flags.
- 2. Any competitor who does not obey the following rules will be subject to disqualification and/or fine.

#### **GREEN FLAG**

1. Start of race or signifies course is clear and race is in progress.

#### **YELLOW FLAG**

1. Displayed in track corners or along straightaway: signifies there is an additional safety hazard on the track.

#### **RED FLAG**

1. The red flag means the race will stop immediately regardless of position of snowmobiles on the track. The red flag will be used if, in the opinion of the Race Director or Chief Starter, the track is unsafe to continue the race. Snowmobiles should be brought to the starting line or predesignated holding area if possible, using extreme caution. Snowmobiles must not leave the track proper unless directed to do so by the Race Director.

#### **BLACK FLAG**

- On closed course races, should a vital snowmobile component such as clutch guards, ski or ski loop become dislodged or discarded, the starter upon his own recognition or being informed by track officials will display the black flag to the involved driver immediately infraction. This to include hood, seat, seat pad, side panel, windshield or any other body parts.
- 2. A rolled black flag is a warning to a driver that he/she may have an equipment failure or that he/she may have committed a driving infraction. Consultation flag-leave course immediately and report to the Race Director, this does not necessarily mean disqualification; however, failure to obey the rolled black flag could result in disqualification, suspension or fine. On closed course races, should a vital snowmobile component such as clutch guards, mud flaps, ski loops or ski become dislodged or discarded, the starter must display the black flag to the involved driver immediately.

#### WHITE FLAG

1. When displayed, drivers have started their last lap.

#### **CHECKERED FLAG**

2. When the checkered flag is displayed, it means the race is complete.

#### **BLUE FLAG WITH YELLOW DIAGONAL**

1. This Flag is for passing / this flag may be displayed to snowmobiles being lapped or operating in a manner that prevents faster snowmobiles from passing. (Hold Your Line)

# SIGNAL LIGHT RULES

- 1. Sanctioning bodies, which employ signal lights, must inform competitors of their signal light protocol before the start of the event. When light signals are used instead of flags, all competitors must be made aware of signal light procedures prior to the race.
- 2. Competitors must obey signal lights.
- 3. The following signals apply to OVAL closed course races:
  - a. GREEN LIGHT-Start of race.
  - b. YELLOW LIGHT-Caution
  - c. RED LIGHT- Stop snowmobile. At the direction of the Race Director, return cautiously to the starting line or designated holding area.

# **TIMING**

1. It is the driver's responsibility to see that his snowmobile triggers the scoring system properly.

#### **RACE STARTING PROCEDURES**

- 1. All drivers must be assembled on the starting line, ready to race within two (2) minutes of notification of their race (except special events). This is defined as when the sleds were summoned to leave the pits. The two-minute clock starts when the first sled of the group leaves the pit and enters the racecourse. All the other sleds in the event/heat/final are required to be on the line within the two-minute window.
- 2. Snowmobiles may be pushed to the entrance of the racecourse, once on the racecourse the snowmobile must operate under its own power.
- 3. All participants (including crewmembers entering the start line area, are required to wear eye protection or safety glasses.
- 4. Snowmobiles must be placed on an approved stand for warm-up and/ or for clearing the track. See CLEANOUT/SAFETY STANDS in this chapter.
- 5. All snowmobiles on the starting line must have the track and both skis flat on the course surface before starter begins the race.
- 6. All snowmobiles will be started from a standing position, in a line abreast (unless stated otherwise).
- 7. The driver's feet must be on the running boards or stirrups. The Race Director may disqualify a driver if the driver's method of start interferes with other contestants.

#### **START**

- 1. On a false start a racer will be penalized by the Chief Starter, Race Director or Flagman, and a penalty if designated will apply.
- 2. There shall be no change of drivers at any time without notification to the Race Director.
- 3. Events that take place under natural lighting will be terminated thirty (30) minutes after published sunset. This rule must be strictly enforced. Furthermore, this rule assumes that there are no other visibility issues other than sunset. If visibility is reduced beyond the prescribed limit by other factors, racing must be halted before the prescribed time.
- 4. Any conditions that reduce visibility (prior to 30 minutes after sunset) must be considered before continuing to race. Other conditions include (but not limited to) snow dust, ice dust, fog, haze, clouds, mist, falling snow, falling rain, and smoke.
- 5. It is the Race Director's responsibility to discontinue racing if the visibility falls below the prescribed level at any time during the day.
- 6. An injured or otherwise incapacitated driver or damaged snowmobile shall be prohibited from racing with exception that if in the Race Director's judgement, the driver or snowmobile is determined not to be a danger to driver's self or any other competitor. The Race Director's decision is final.

# **RACE RESTART PROCEDURE**

- 1. The Race Director may have a restart at his discretion. Race Director's decision is final.
- 2. In the event of an accident involving one (1) or more snowmobiles, the Tech Director may at his sole discretion rule said snowmobile(s) mechanically unsafe to participate in the restart.
- 3. All snowmobiles will be stopped under the red flag. The flagman will notify drivers when to move snowmobiles and he will have them proceed slowly to the point of restart. If only one (1) lap, or less, has been raced, the order of snowmobiles for the restart will be the same as the beginning of the race with the following exceptions:
  - a. Any snowmobile causing the stop of a race and a subsequent restart will be placed to the rear of the restart sequence.
  - b. Any snowmobile unable to immediately return to the starting line will be placed to the rear of the restart sequence.
  - c. After more than one (1) lap has been raced, the restart position of the snowmobiles reverts to the last officially counted lap.
  - d. Snowmobiles will be restarted in a staggered line.
- 4. Drivers and snowmobiles must be on the starting line within two (2) minutes of restart notification.
- 5. In the event of red flag conditions that cause time spent for track safety work, sled retrieval, barrier reconstruction, sleds may be instructed to go to the marshalling area.
- 6. <u>Under the following guidelines:</u> The amount of crew allowed on the track will vary depending on affiliate Race Director instructions.

  Traveling series events can revert to series rules as published and contracted with the individual affiliate. <u>Under Red Flag</u> conditions the permitted crew members allowed by the race director in the drivers meeting, will be able to do the following to the snowmobile.
- 7. Under Red Flag conditions up to 3 pit crew members per sled are allowed on track to perform engine and radiator cooling functions to the sled. Pit crew member/members can carry and provide to the driver the following: drive belt spark plugs, plug wrench, screw driver, strap for starting engine, rope for starting engine, tether switch lanyard, battery powered taillight, and quick attach system if used, taillight battery, starting fluid, nylon tie straps, and tape. Any actual work on the sled must be done by the driver, but the crew can supply the listed items. This is done to prevent the driver from carrying equipment on the sled that can fall on the track, or on his person that could injure him/her in case of a on track incident. Crewmembers are also allowed to make available for driver safety and comfort, replacement goggles, pit coat, replacement face shield, replacement race-ceiver, race ceiver batteries, race ceiver headset/individual ear molds. FUEL and LUBE NOT ALLOWED ON A RED FLAG. NO PARTS OR TOOLS TO BE CARRIED ON THER DRIVER OR SLED.
- 8. When the Pit Marshal calls the sleds to the starting line, all work must stop, the crew person or persons must immediately leave the track surface and the sled and driver immediately go to the indicated starting area. If at this point the driver has difficulty starting the sled one crew member can return to the track surface to assist the driver in starting the sled under the following conditions: No mechanical work can be performed by the crew member. He may assist the driver in starting the sled, by pulling the recoil device/rope, controlling throttle, applying choke/enricher, or alternate fuel delivery squirt bottle, removing the hood, securing hood, and tether switch, handing safety and personal equipment to driver.

#### **LEAVING THE COURSE**

- 1. Drivers should stay on the confines of the marked course. At the discretion of the Race Director, a driver may be disqualified for leaving the confines of the course.
- 2. Drivers may not stop on the racecourse. If mechanical problems or other factors require stopping, driver will comply with rules for the specific event as prescribed by the officials before the event.

#### **CONTROL OF SNOWMOBILE DURING RACE**

1. It is expressly forbidden to drive or push a snowmobile in a direction other than that of normal race traffic. A driver who has spun out is permitted to turn snowmobile around to continue the event provided such action is taken only when the course is clear.

#### **BLOCKING AND FOOLISH DRIVING**

- 1. The deliberate blocking of a faster snowmobile is cause for disqualification at the discretion of the Race Director.
- 2. Bumping or cutting of lanes is cause for penalty or disqualification at the discretion of the Race Director. Any dangerous or foolish driving,

bumping, chopping, or unsportsmanlike conduct on the course, in the pit area, or anywhere else on the race grounds will subject contestant to disqualification at the discretion of the Race Director.

3. Any driver causing two red flags in any heat, ¼ final/semi-final/final or consolation race, will not be permitted to restart after the second red flag. (This includes race red flagged for jumping the start.)

# **OBSTRUCTION**

1. If for any reason a driver is forced to stop on or near the course during an event, it would be the driver's first duty to remove the snowmobile from the track so as not to endanger or obstruct other drivers.

#### **RACE FINISH**

- 1. The finish line will be clearly marked.
- 2. A driver whose snowmobile is disabled before driver reaches the finish line may be pushed or pulled by driver's own unaided muscular energy across the finish line and will be considered to have completed the race. A competitor is said to have finished the race when driver is in contact with the snowmobile and any part of the snowmobile crosses the finish line.
- 3. All laps must be completed by first (1st) place snowmobile to declare a finish. All competitors will be given a finish position per number of laps completed. Any drivers that do not complete the checkered flag lap will be scored in order of finish and laps completed. Appropriate points and prize money will be awarded based upon published formulas.

# **SIGNALS**

1. A driver who has spun off or stalled must raise both hands over driver's head to indicate that no more movement will be made until the field has passed and to indicate no injury.

#### **DRIVERS BRIEFING**

1. The mandatory meeting (or meetings) will be held at an announced time and place. It will be conducted by the Race Director and Race Promoter. Descriptions of the course, flags, etc. will be made. An interpreter should be used when needed. Pins, stamps, tags, roll call, random call, etc. may be used to check the identity of drivers at the briefing.

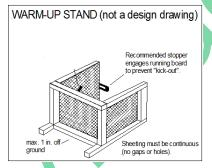
#### **RADIOS**

- 1. There will be no independent radio transmission on sanctioning body's radio frequency.
- Unless otherwise stated, radio communication between crew and driver not allowed while driver is on the course. Drivers will always use an
  operational race-ceiver during competition. Race Ceiver communication from the race control official has the same authority as the race
  director and shall not be challenged.
- 3. A spare race-ceiver and race-ceiver components are the only items that are allowed to be carried on the driver's person. NO TOOLS OR PARTS TO BE CARRIED ON SLED OR DRIVER AT ANY TIME.

#### **CLEAN OUT / SAFETY STANDS**

- 1. Snowmobile safety stands that catch and retain track, track lugs, traction components and other items that are thrown by a track are mandatory (see illustration)
- mandatory (see illustration).

  2. The stand must be no more than six (6) inches from the rear of the tunnel opening and no more than twelve (12) inches from the



- ARM-UP STAND (not a design drawing)

  Recommended stopper engages running board impact. Safety stand must be used whenever the rear of a snowmobile is raised to clean out the engine or track.
  - 3. No full throttle operation while snowmobile is on warm up stand.

### **MISUSE OF PIT PASSES**

1. Improper usage of pit or paddock passes will be grounds for discipline.

# **FIRE EXTINGUISHER**

1. Fire extinguishers must be available in pit, paddock/staging and starting line areas. Fire extinguisher minimum size will be five (5) pounds with ABC fire extinguishing capabilities. Fire extinguishers will be in place before the start of the race. All trailers, haulers, enclosed truck bodies, etc. used for transport of racing sleds and their support equipment must have 2 (two)-5-pound ABC extinguishers on board, accessible and serviceable always.

# **GENERAL SNOWMOBILE RULES**

These GENERAL RULES apply to all snowmobiles in competition unless so noted. All participants, racers and crewmembers are required to be fully aware of these regulations and must abide by them.

Participants are solely responsible for the condition of their snowmobiles and their competence to operate them.

Where the rules permit or require components or equipment to be installed, replaced, altered, modified, or fabricated, it is the sole responsibility of the driver to select components, materials and/or fabricate the same so that the components will perform safely in competition.

### **CLASS ELIGIBILITY & SNOWMOBILE ID**

- 1. Unless otherwise specified in specific ISR rules, a snowmobile used in more than one class or division must comply with all rules and safety guidelines for each class or division in which it competes.
- 2. In stock and stock-based classes, the chassis and engine must have been originally OEM assembled and serial numbered indicating that the snowmobile is a stock qualified unit from the production run of a stock qualified model.
- 3. All snowmobiles in Modified classes must have serial numbers permanently affixed to the engine and the frame. Duplication of serial numbers is not allowed.
- 4. If the tunnel, engine, or other serial numbered part is replaced, the serial number must be removed from the replaced part and affixed to the new part.

# **STOCK CLASS RULES**

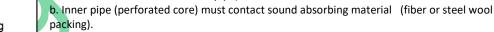
The snowmobile must have original OEM engine, hood, intake, exhaust, frame, suspension, cowl, fuel tank and drive. Named components must be of same model and year, or properly filed OEM replacement parts which supersede original OEM parts.

In stock and stock-based classes, no change or modification is allowed unless specifically allowed by these rules. If these rules do not specifically allow a change or modification, then it must be assumed that the change or modification is not allowed.

#### **ENGINE**

- 1. ISR and/or the Race Rules Committees will approve the validity of all engine intake systems.
- 2. In stock and stock-based classes, the engine must have originated from a stock qualified, OEM produced snowmobile.
- 3. In stock and stock-based classes, coolant thermostats, regardless of location in the cooling system, may be ran as produced, changed to alternate temperature settings, or completely removed. If removed a control plate/washer to control volume of flow may be installed in its place. This plate shall serve no other function than restricting the flow of coolant.
- 4. In Stock classes, the OEM for the model exhaust system must remain as produced by the manufacturer and must be fully functional. In Mod classes it will be specifically noted as to which exhaust components may be changed or modified.
- 5. In all two cycle engine classes with individual chamber exhaust for each cylinder, the following minimum standards for straight-thru silencers are required:

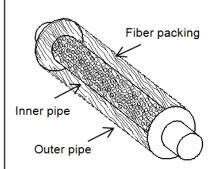
a. Inner pipe must have at least 15 holes per square inch. Minimum hole size 1/16 in. (Minimum 3/8 in. sound absorbing material around the entire circumference of inner pipe).



- c. Outer pipe must be at least ¾ in. larger than inner pipe.
- d. Minimum silencer length 3 in.
- 6. OEM carburetor slide valves and replacement jet components without modification will be allowed in all Stock classes. No modification to carburetor body will be allowed.
- 7. An adequate return spring on the throttle is required.

The throttle must be a direct mechanical thumb mechanism, which must be located on the rear side (toward the rear of the snowmobile) of the right-hand handlebar. Throttle must be thumb operated. Twist grip throttles not allowed.

8. All Stock classes - Choke control devices may be disconnected; however, they may not be removed from their mounting location.



# **BRAKES-SHIELDS-CUSTOM BUILT GUARDS**

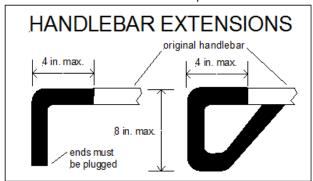
- 1. Brakes shall always be operative. Brake lever must remain on the left, front side of handlebar.
- 2. The master cylinder, caliper and disk assembly must be commercially available.
- 3. In Modified classes, anytime the brake assembly has been modified or relocated, the brake disk must be covered with a shield capable of retaining an accidental explosion.
- 4. The disk pad contact surface area may not be reduced more than 15% of the original pad contact surface area.
- 5. Chains, pulleys, belts, and exposed moving parts will be isolated from the driver and other competitors by shields capable of retaining all

accidental explosions and component impacts. Integrity of protective shields shall be at the Race and/or Tech Director's discretion. No holes may be drilled in protective shields.

- 6. Unless otherwise specified, stock class belt guards are acceptable in Stock classes only.
- 7. Secondary clutch windage plates may be removed in all classes.
- 8. Custom clutch guards, clutch guards on purpose-built chassis, and specialty chassis may use Carbon fiber, Kevlar, and other materials as reinforcement of standard clutch guard material and design. Newly designed clutch guards must exceed the specifications and limits established in standard clutch guard requirements, See specific disciplines for details. Each specific clutch guard must be submitted to ISR with digital pictures (both installed and uninstalled, at least four views) and a detailed explanation of design, design limitations, and method and type of fasteners used to affix the guard to the chassis. ISR may request an appointment to inspect on site.

# **SKI SUSPENSION AND STEERING**

1. Handlebar extensions are allowed. They must conform to the illustration below.



- 2. All handlebar ends must be plugged.
- 3. Only steel suspension springs allowed unless otherwise specified.
- 4. At safety inspection, ski suspension travel will be measured vertically at the front bumper. In any oval class minimum suspension travel is 2 (two) inches usable functional travel with 150 pounds applied force measured at the bumper.

# **SKIS & SKI RUNNERS**

- 1. Except where otherwise specified, one cutting edge (steering edge) allowed per ski on snowmobiles with independent front suspension. Any ski edge with over 1/2-inch turndown constitutes a cutting edge.
- 2. A maximum of fourteen (14) inches total length of carbide per ski is allowed. (Unless otherwise specified in specific classes).
- 3. All ski loops must be at least one (1) inch wide and 5/8-inch-thick or 1-inch diameter round material. The arc of the leading edge of the ski loop must have an outside radius of at least 2 1/8 inches and extend at least 120 degrees upward (see illustration). Plastic ski loops must be affixed with steel bolts.

The ski loop must overlap the end of the ski and secure to the underside or it must cover the leading edge of the ski entirely. Exceptions may be noted in class specifics.

- 4. Metal ski loops must be affixed with steel bolts and not welded (Oval-minimum two fasteners).
- 5. Metal ski loops must have adequate lateral or vertical support bracing to prevent ski tip loops from dislodging or breaking off.
- 6. Ski tip (not including the loop) must be turned up 1.5 inch from the bottom of the ski (not including the keel(s) or ski runner).
- 7. No part of the ski may contact the body or suspension through the ski's normal range of travel and/or movement.
- 8. Ski loop failure of any type is grounds for disqualification.

# TRACK SUSPENSION-TRAVEL- SLIDE LUBE

- 1. Any OEM type slide rail hyfax may be used as a replacement.
- 2. Slide rail hyfax can be drilled in all classes.
- 3. Only steel suspension springs allowed unless otherwise specified.
- 4. At safety inspection, track suspension travel will be measured vertically at the rear bumper, two inches of travel must be noted with a max 150 pounds of weight displacement.
- 5. Where allowed in these rules and by local environmental laws, slide rail lubrication systems may be used. No lubrication medium will be allowed that hampers competitor's visibility. No toxic solutions may be used.

### TRACK AND TRACTION

- 1. Track dimension rules are specified in each chapter. A 1/8-inch maximum variance in the minimum track width requirement is allowed. No cutting, notching, or trimming of the track is allowed, this is class and discipline specific, and is not allowed unless preceded by an ISR Competition bulletin.
- 2. Unless otherwise indicated, the track must be centered on the centerline of the tunnel in all modified classes. Modified classes are allowed track offset for installation of brake assembly on front driveshaft. In no case may this offset be more than 2 (two) inches, determined from edge of track to inner edge (side) of tunnel. In Stock and Stock-based classes, the track location must be as produced unless otherwise specified.
- 3. In all forms and classes of racing, track clips and guide clips may be replaced when worn guide clips may be removed and replaced with track

- clips track clips may be removed and replaced with guide clips the track must retain the original number of clips with which it was produced.
- 4. In all forms of racing, there are traction device limitations, see specific chapters for details (see Appendix for traction device measurement details).
- 5. Identification numbers affixed or molded into tracks by the molder of the track must remain completely visible and unmodified. No traction devise or other item may be installed over the identification numbers on the track. Identification numbers include model number, serial number and/or any other information applied to the track by the molder.
- 6. Tracks may not be reversed.

#### **SNOWFLAP-OVERALL WIDTH-SEATS-CLUTCH GUARDS**

- 1. A rear snow flap of sufficient material must be installed in a permanent manner and shall be held down (restrained from rearward movement) to restrain traction components, snow, mud, rocks, and other material thrown from the track at all speeds. Recommended materials are 3/16-inch fiber reinforced rubber belting or 3/16-inch semi-rigid plastic such as HD polyethylene or UHMW polyethylene.
- 2. The snow flap must overlap the widest part of the rear tunnel opening by at least one inch on each side.
- 3. The rearward movement of the snow flap must be restrained with steel cable (or similar material) to the frame of the snowmobile.
- 4. The snow flap must be in contact with the course surface when the rider is on the snowmobile. Violation of this rule results in mandatory expulsion from the class.
- 5. The maximum overall snowmobile width is 45 inches unless otherwise stated.
- 6. All modified snowmobiles regardless of class or discipline will be equipped with an upholstered, padded seat minimum thickness one (1) inch, minimum length fifteen (15) inches. OEM seats may be cut down to the design needs of the builder but must meet these minimum standards.
- 7. Unless otherwise stated, seats in Stock class must be OEM for the model. OEM seats have no requirements for fabric, padding, dimension, or coverage. If the seat meets manufacturers legal design criteria it is legal for any class, stock or modified.
- 8. Unless otherwise specified, tunnel protective strips may be added to underside of tunnel to protect the tunnel and cooling system from being damaged by traction products.
- 9. Snowmobiles used in competition may be painted any color with the following exception, in ovals orange or international orange may not be used.
- 10. Custom clutch guards, clutch guards on purpose-built chassis, and specialty chassis may use Carbon fiber, Kevlar, and other materials as reinforcement of standard clutch guard material and design. Newly designed clutch guards must exceed the specifications and limits established in standard clutch guard requirements, See specific disciplines for details. Each specific clutch guard must be submitted to the affiliate and ISR for determination. ISR with digital pictures (both installed and uninstalled, at least four views) and a detailed explanation of design, design limitations, and method and type of fasteners used to affix the guard to the chassis. ISR may request an appointment to inspect on site.

# **OUTLAW 600**

- 1. OUTLAW 600 is not considered an enclosed cockpit class vehicle.
- 2. All specific design and safety rules for Outlaw 600 are found in the class rule structure.
- 3. An approved Fire-Retardant Suit, (fire suit) must be used and must be the final layer of clothing on the driver during competition. No other clothing may be worn over the fire suit while in competition.

# TETHER SWITCH-BATTERIES-ADDITIONAL LIGHTING

- 1. All snowmobiles must be equipped with a tether switch that must always be securely attached to the operator and be operable. The switch must "kill" the engine by disconnecting the ignition system when the operator and the snowmobile become separated. It is the responsibility of the driver to make certain that the tether is attached to everyone who starts the engine or operates the snowmobile.
- 2. Maximum tether cord length will be 4 feet, except where noted otherwise. Verification of tether cord length will be determined at tether cord's fully extended length.
- 3. The tether cord will be securely fastened to the driver. D rings/tabs on gloves and jackets are not designed for the abuse encountered during competition and accidents. It is required have your tether cord mounting location on your jacket or upper body protection in a reinforced area. A race or tech director may disapprove of the attachment method at any time. Drivers will not be allowed to compete until the attachment situation is rectified.
- 4. The tether switch will be securely mounted in a location on the snowmobile other than on the handlebars or steering column.
- 5. Wet cell if used must be enclosed in a non-conductive battery box. Positive terminal must be shielded. Battery box must be securely held in place. Solid core or gel cell batteries need not be cased.
- 6. Unless otherwise specified, electric start parts including motor, solenoid, battery, battery bracket, wiring, and ring gear may be removed. No machining, cutting, or grinding allowed for removal.
- 7. Running lights or number illumination boards may be used. Running lights must conform to all electrical safety rules and must be "switched" so that they can be turned off if required.

# **FUEL REGULATIONS**

# NOTICE: It is advisable for all competitors to have their fuel tested at the event, before competing.

- 1. A contestant appealing a fuel disqualification must bear the expense of the fuel analysis and handling.
- 2. Allowed gasoline and lubricants:
  - a. Only a commercially available pump gasoline that complies with these rules is allowed. (The term "pump gasoline" includes fuels dispensed from service station pumps and racing fuels that are commercially available in fuel cans and drums.) The gasoline may be mixed with petroleum, vegetable, or synthetic based lubricants. The use of oils, fuels (including gasohol), and additives that provide power-boosting characteristics are forbidden.
  - b. Only motor fuel compounded of standard pump gasoline and an acceptable lubricant are allowed. Additives that produce power more than that produced by standard pump gasoline and petroleum base oil shall not be permitted. The list of unacceptable additives includes, but is not limited to, alcohol, nitrates, and other oxygen bearing compounds.
  - c. No competitor or driver's pit personnel shall possess power boosting additives or agents upon the race premises of the sanctioned event. Violations of this rule shall subject the violator to severe disciplinary procedure.
  - d. Aerosol cans of ether are allowed at sanctioned races for starting purposes. No driver will be allowed to carry such cans on their person or their snowmobiles during the race.
  - e. Driver statements as to their fuel components will be binding and may be verified by various fuel tests. Drivers must allow officials to test their fuel at any time.
  - f. Youth Oval Racing classes, commercially available gasoline that is reformulated with up to 10% ethanol is allowed, the exception being "Big Track" competition for 120, 206 and 200 base class sleds. 120/206/200 and all oval junior classes must use legal fuels containing no ethanol.

#### **FUEL TESTS**

WARNING: Gasoline, lubricants, additives, and fuel test reagents are all potentially hazardous materials. Anyone handling them should be aware of the hazards and act accordingly. Race Rules Committees and ISR establish these guidelines and recommended test procedures, but do not assume liability for injury or death caused by the handling of these materials.

Any or all these tests may be employed. Test results may be confirmed from time to time using an infrared spectrometer.

# IF ANY OF THESE FIELD TEST ARE FAILED BY A PARTIAPANT HE WILL BE DO'ED FROM ALL CLASSES THAT HE PARTICAPATED IN FOR THAT DAY.

- 1. ELECTRICAL CONDUCTIVITY (DI ELECTRIC CONTENT)
- 2. CERIC NITRATE REAGENT TESTING
- 3. REAGENT D TEST FOR DIOXANE
- 4. WATER SOLUBILITY TESTING
- 5. ANY OTHER TEST APPROVED BY RACE RULES COMMITTEES

# **ENFORCEMENT, DISCIPLINE AND VIOLATIONS**

All participants are subject to disciplinary action for violations of these rules in accordance with the sanctioning organization's bylaws. Penalties may include suspensions, fines, loss of points, disqualifications, or any combination thereof. The nature of the penalty is determined by the gravity of the offense and its effect on the safety and good reputation of snowmobile racing. The violations hereinafter set forth are subject to the penalties noted.

#### **EJECTION FROM RACE SITE**

1. The Race Director has the right to eject any person(s) from the pit, paddock (staging area) or racetrack area.

#### CONDUCT OF PARTICIPANT (OFFICIALS, DRIVERS, CREWS, ETC.)

- 1. Participants are solely responsible for the condition of their snowmobiles and their competence to operate them.
- 2. No driver may, at any time, ride/drive in such a manner as to endanger life or limb of other riders, officials, or the public.
- 3. Vulgarity, derogatory or offensive language will result in disciplinary action, ejection from race site and be subject to fines and penalties.
- 4. Any participant that threatens bodily harm or assaults any official, driver, crew, etc. will be subject to disciplinary action, ejection from race site and be subject to fines and penalties.
- 5. Clothing displaying vulgar language is not allowed.

# DRIVER LIABILITY RELEASECOVENANT NOT TO SUE

- 1. The driver/pit crew, in filing an application to enter the event, elects to use the course of the event at driver's /pit crews own risk, and thereby releases the sanctioning organization together with their heirs, assigns, officers, representatives, agents, tech personal, employees, and members, sponsoring organization and owners of properties on which sanctioned events are to be held from all liability from injury to person, property and/or reputation from tech decisions that may be received by said entrant and from all claims of said injuries to the parties listed above growing out of, or caused by any construction or condition of the course over which the event is held and or piece of equipment that participant entered into competition.
- 2. Drivers/pit crew and other participants further acknowledge and fully understand that there may also be other risks that are not known or foreseeable at this time, and the above and released persons cannot control these risks, nor have the released persons judged the participants' skill level or ability prior to allowing the participants to participate and consequently is not in a position to guarantee the participants' personal health or safety during the programs, events or activities. DRIVER/PIT CREW KNOWINGLY AND VOLUNTARILY ASSUMES ALL SUCH RISKS, BOTH KNOWN AND UNKNOWN, ANTICIPATED AND UNANTICIPATED, EVEN IF ARISING FROM THE NEGLIGENCE OF THE RELEASED PERSONS OR OTHERS, AND THE PARTICIPANTS ASSUME FULL RESPONSIBILITY AND LIABILITY FOR THE PARTICIPANTS' PARTICIPATION.
- In consideration of permission and as a requirement of participation in sanctioned events, drivers, pit crew and other participates hereby covenant and agree not to sue the sanctioning organization, or its heirs, assigns, officers, representatives, agents, employees, and members, sponsoring organization and owners of properties on which sanctioned events are to be held, and further agree to fully release, indemnify and hold harmless those persons from any and all causes of action, demands, claims, and loss of injury to person or property or damages, of any nature whatsoever, whether the participation is supervised, unsupervised, however the injury is caused, including, but not limited to the negligence of any released persons.

#### **DRIVER RESPONSIBILITY**

- 1. The driver has the responsibility for the actions of his crew. It is the driver's responsibility to see that all crewmembers are aware and abide by all rules and guidelines.
- 2. The condition of a snowmobile is the responsibility of the driver. A driver may be disciplined if driver's snowmobile is modified to defraud the officials or other competitors.

# FRAUD, BRIBERY & ILLEGAL ASSISTANCE

- 1. In addition to non-compliance with any of the above regulations or rules, the following offenses shall be considered a breach of regulations subject to disqualification.
  - a. Bribing or attempting to bribe anyone connected with the race or accepting or offering to accept a bribe.
  - b. Competitor accepting any kind of assistance that aids in snowmobile operation during the race.
  - c. Any fraudulent proceedings or act of prejudicing the interest of the race.

# **INTOXICATING BEVERAGES & DRUGS**

- 1. Drinking of intoxicating beverages is strictly forbidden by any participant. Anyone showing evidence of having used an intoxicating beverage must leave the premises (specifically pit, paddock (staging area), warm up area, tear down and racetrack) immediately and be subject to disciplinary action by the disciplinary committee. This shall be in effect through the final inspection of snowmobiles.
- 2. Possession or use of illegal drugs or drug substances, as defined below, is prohibited in any form, by any participant, on the race facility, or in any area considered to be used in the operation of the race facility, such as parking lots or leased properties.
- 3. Illegal drugs are these substances defined and prohibited by state/provincial and/or federal law.

- 4. Any person found to be in possession or under the influence of an illegal drug or drug substance on race facility property, as defined above, or any person who is arrested by duly constituted authorities and charged with possession and/or use of illegal drugs or drug substance or any person who is formally charged by a court of law with illegal drug violations, shall be subject to suspension from competition and eviction from the race facility, and denial of further entry to the race facility for a period determined by the disciplinary committee.
- 5. Any participant who is formally charged by a court of law with an illegal drug violation, upon notification to the ISR Advisory Board, shall be suspended from all forms of participation at any ISR event until such time as the charges are fully adjudicated through the legal process. Any conviction of a formal drug charge by such will be prohibited from taking part in any ISR or affiliated event for a minimum period of three (3) years from date of conviction.
- 6. Any participant suspended for violation of these rules may be granted an appeal hearing by a board of officials designated by the ISR Advisory Board, provided the suspended participant requests such hearing in writing, within fourteen (14) calendar days of the date of suspension. It is the responsibility of the suspended party to make such a request if a hearing is desired.
- 7. The cost of convening the board of officials will be borne by the participant prior to the convening of the board.
- 8. A participant suspended for violation of these rules, EXCEPT IN THE CASE OF PERSONS CHARGED WITH SELLING DRUGS, may, as the result of a decision reached through the hearing process detailed above, be reinstated, if it is mutually agreed that the participant (at his own expense) will produce documentation from a physician licensed within the state or province, certifying that he or she is drug independent, as a result of random and periodical examinations and urinalysis testing made at the request of the ISR Advisory Board.
- 9. If a participant is using prescription drugs on advice of a physician, such use must be reported to the Race Director prior to the participant's entry into any ISR activities. Failure to notify will subject the participant to penalties as prescribed above.
- 10. A participant is any person taking part in any event sanctioned by or affiliated with International Snowmobile Racing, Inc., in any form, including but not restricted to drivers, snowmobile owners, mechanics, crew members, sponsors, track officials, pit area personnel, manufacturers and press representatives. All such persons shall be considered public figures that have by their own choice become involved in the snowmobile racing events, with the full understanding that he or she must abide by the rules and regulations established and published by ISR. All participants are responsible for their personal conduct.

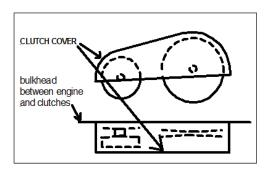
# RACE DIRECTOR AUTHORITY

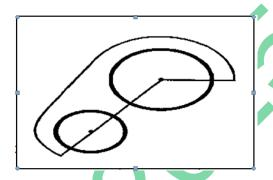
- 4. The Race Director and Technical Director will be certified by the sanctioning organization.
- 5. The Race Director shall be responsible for the conduct of the race. He shall have the right to make the final determination concerning all aspects of the race and the race facility, including design (these rules and regulations notwithstanding). The Race Director is defined as the overseer/controller of the actual track operations during an event. He has prevue over all aspects of the race and interpreting rules that are applied. He may be a track owner/ or contract manager of a facility, however, "Race Directors" that are of administrative or business side of the event, although they may be referred to as race directors are not the on-track event director. In any case ISR certification is required.
- 6. He shall have the voice of authority to discipline the participants for violation of the rules. Such discipline will be limited to disqualification of a participant and/or exclusion from an event.
- 7. Official race results shall be approved by the assigned Race Director and a signed copy will be returned to the promoter for announcement and distribution.
- 8. Race Director may not have vested interest in the outcome of an event over which he/she officiates. He/she may not officiate over a class in which he/she has a vested interest.
- 9. Race Directors may compete in events other than those in which they officiate.
- 10. The Race Director may cancel any race or the complete event for reasons of safety regarding competitors or spectators, and in such case shall determine the awards, if any. The Race Director may shorten the race for any reasons of safety but must give drivers adequate notice in advance.
- 11. A Race Director may judge the mechanical integrity of all timing equipment.
- 12. Only Drivers (no other participants) will have discussions with the Race Director about protests, and driving complaints, etc., and may approach the Director before the day's events, after an event, or at the direction of the Race Director.
- 13. The Race Director has the authority to judge the racing abilities of competitors and take appropriate action to ensure the safety of the event.
- 14. The Race/Tech director shall have the authority to determine structural integrity.
- 15. The Technical Director shall carry and be responsible for the official specifications and certain instruments for measurements concerning verification and control of contestants' snowmobiles. The Technical Director may not officiate over a class in which he has a vested interest.
- 16. Technical equipment and specifications will not be used for any purpose other than the conduct of the sanctioned event.
- 17. Decisions of the Race/Tech Director may be reviewed by the board of the sanctioning body.
- 18. Decisions made at an event shall not be overturned without a formal appeal. Notice of the appeal process shall be given and a suitable period for all parties to prepare must be allowed.

NO EXPRESS OR IMPLIED WARRANTY OF SAFETY SHALL RESULT FROM PUBLICATION OF OR COMPLIANCE WITH THE RULES AND REGULATIONS IN THIS PUBLICATION. THEY ARE INTENDED AS A GUIDE FOR THE CONDUCT OF THE SPORT AND ARE IN NO WAY A GUARANTEE AGAINST INJURY OR DEATH TO SPECTATORS OR PARTICIPANTS.

# **GENERAL SNOWMOBILE REQUIREMENTS**

These following rules apply to all sleds in OVAL SPRINT COMPETITION. Certain portions of these rules do not apply to Outlaw 600 class. See Outlaw 600 for exceptions.





#### **CLUTCH GUARD**

1. (Mandatory in all classes except Stock where it is recommended.) The clutch cover must be separate of cowl configuration and cover clutches down to center of clutch bolt or below. Must be .060 inch, 6061T6 aluminum or equivalent steel material and be covered with 6-inch-wide belting. Snowmobile with removable side panels may bolt clutch cover to side panel to meet this requirement. See illustration.

The above illustration provides the criteria for proper clutch cover design for modern style chassis with driven clutches mounted in higher centerlines than previous designs. Modern style chassis are required to comply to this format of coverage. (Side view shown)



# **BELT GUARD WITH TOE PROTECTION DEVICE**

It is advisable that in construction of this guard, considerations are made to protect the driver's foot in the case of belt failure. A method of belt containment and preventing it from entering the foot-well area must be made. Determination by technical inspector is final and not subject to appeal. (Example of toe protection, other designs and methods may be used at discretion of the builder.)

# **BRAKES**

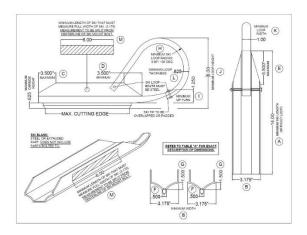
- 1. Brake control handle must remain in OEM location (left, front side). Double brake system allowed if it remains on the left side.
- 2. Brake components must be commercially available.


# **SKI SUSPENSION AND STEERING**

- 1. All snowmobiles must have a minimum of two (2) inches of compression travel with the rider on the snowmobile. Travel measured at bumper.
- 2. Titanium suspension springs allowed in all modified classes.

#### **SKIS AND SKI RUNNERS**

- 1. Carbide (one (1) cutting edge) plus one (1) additional edge may extend no more than 5/8 inch from the lowest surface of the ski. Only one (1) cutting edge ski is permitted on independent front suspension snowmobiles. Any ski edge with over 1/2-inch turndown constitutes a legal keel cutting edge. The ski runner, carbide edge or wear bar may be altered to a single plane angle of not less than sixty (60) degrees inside included angle. The carbide insert must be centered in the host bar.
- 2. Skis that do not have the carbide centered on the ski blank can be used on the left ski position only. The right ski blank/extrusion must be symmetrical and have the carbide centered on the ski blank/extrusion. The right-hand ski must be mounted centered on the spindle.
- 3. Any commercially available skis and ski runner(s) that conform to these rules are allowed including multiple edged runners and multi-keeled skis.





# **SKI LOOP**

Ski loop failure during an event is an automatic mechanical black flag. The disqualification for the race will take place whether the driver is notified while on the track or not. This includes notification by Black Flag, notification by radio transmission, or verbal notification after the event either by the race director, flagman, or technical inspector. Ski loop failure in a heat, round, or final event results in a DQ (disqualification) from that event. In the case of rounds, drivers may repair and return to the next round of competition. In the case of race events that pay points or money for positions in rounds, drivers will be given the scoring position earned by the normal scoring procedure order of finish. In the case of race events that pay money for all positions in a final, the driver will be given position earned in normal scoring procedure order of finish. In the case of events with heats, DQ'd drivers will be allowed to repair and enter the final, only if positions are open on the line after normal scoring procedures for all other competitors is completed. Notice: This rule does not apply to Outlaw Class; in Outlaw Class, the vehicle may finish the heat or final. However, the loop must be repaired or replaced before the vehicle enters its next competition.

# TRACK SUSPENSION

- 1. All snowmobiles must have a minimum of two (2) inches of compression travel with the rider on the snowmobile. Travel measured at bumper.
- 2. Titanium suspension springs allowed in all modified classes. Titanium springs not allowed in Stock classes unless OEM for the model.
- 3. Slide rail lubrication systems allowed if not in violation of local environmental laws.

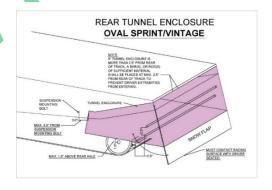
# TRACK AND TRACTION

- 1. The track studs may be no more than 3/8 inches above the track lug.
- 2. On one-piece, molded rubber tracks: Plates welded onto track clips must be no longer or wider than track clip. Only one plate allowed per track clip. Rubber between ends of track clip may be trimmed to allow welding on stud plate.
- 3. Specific track modifications are allowed as noted in class rule sections
- 4. No titanium studs allowed. No carbon fiber stud backing plates allowed
  - 5. On race vehicles with 137" or longer chassis that use 129' or shorter tracks and suspension, rods or other material of sufficent size must be placed in the tunnel horizontally every 2.5 inches from rear of track to rear of tunnel enclosure. Clarification to above rule: Having only one bar at 2.5" still allows extremities to get in the track.

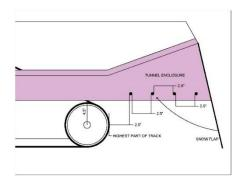
### FRAME AND BODY

- 1. Composite materials may be used only when specified.
- 2. (All snowmobiles in all classes) The rear of the tunnel must be enclosed with steel or aluminum comparable in strength to the tunnel material. The tunnel enclosure is required to reduce the possibility of skis and driver's extremities entering the tunnel area. The shaded area (see illustration) must be enclosed. The enclosure shall cover the rear and both sides and extend forward to the rear suspension mounting bolt. The bottom of the enclosure shall be no higher than one (1) inch above the center of the rear axle (with the driver in place). The rear of the enclosure shall be no further than 2. 5 inches from the rear of the track. The tunnel enclosure must be securely welded, bolted, or riveted to the tunnel.





must be



numbers, model left intact and

affixed to the corresponding components of the engine and chassis.

- 4. Stirrups or foot pegs of rigid material allowed. The dimensions of the foot stirrup must not exceed the maximum width of the right-hand side of the hood nor the maximum height of the right-hand side of the hood. (Not including bumpers, skis, trim, etc.). Stirrups or pegs may be padded.
- 5. Orange paint, wrap, or decals are not allowed on any snowmobile in oval track racing.
- 6. Ballast may be used to equalize weight. Ballast must be securely contained.
- 7. No advertising or aerodynamic device will be allowed to be installed higher than 5 inches above the height of the top of the tunnel. This aero or advertising device must continue along the full length of the tunnel from the rear of the hood to the end of the tunnel close off panel/snow flap area.
- 8. Right hand foot stirrups/footrests/ may not extend past the centerline of the righthand Carbide. The maximum height of any footrest, stirrup, or hoop is 17 inches from the upper surface of the running board to the top, (vertical max height) of the footrest assembly.

#### **IGNITION AND ELECTRICAL**

- 1. In all classes RED LED Taillights must be illuminated whenever the snowmobile is on the racing surface, whether the engine is running or not. Taillight must be a minimum of 8 sq in. of continuous illuminated LED surface, or a production LED taillight. In addition, the sled must have an illuminated LED strip running across the left side of the tunnel, from the rear corner of the tunnel towards the front of the sled a minimum of 8" (inches) in length. [on left side, near top of tunnel, RED in color] This is highly recommended for the 2024-2025 season, and will be mandatory in the 2026 season. Tail-light failure during the race is not subject to disqualification.
- 2. For stock competition, a current OEM production stock qualified snowmobile tail is required. Light must remain illuminated always when sled is in the field of competition, whether the engine is running or not This is highly recommended for the 2024-2025 season, and will be mandatory in the 2025-2026 season. See above #1.
- 3. Tail-light failure during the race is not subject to disqualification.
- 4. Data acquisition and data acquisition systems allowed. See specific classes for restrictions to data acquisition.
- 5. Data acquisition and data acquisition systems allowed. See specific classes for restrictions to data acquisition.

# VINTAGE OVAL COMPETITION

The intent of these classes is to establish races in which all can compete at their level of personal and equipment ability. The class structure is organized in such a way as to enable as many snowmobiles as possible a place to successfully compete.

# **VINTAGE OVAL DIVISIONS**

STOCK
PURE STOCK IFS
SUPER STOCK
RELIC MOD
SPORT MOD
MOD STOCK
SUPER MOD
PRO MOD '74 AND OLDER
IFS SNO – PRO

# **STOCK**

In stock and stock-based classes, no change or modification is allowed unless specifically allowed by these rules. If these rules do not specifically allow a change or modification, then it must be assumed that the change or modification is not allowed.

- 1. Any stock qualified, LEAF SPRING MODEL 1985 or older is eligible. No limited production or race only models (such as '76 and '77 Yamaha SRX, Mercury Snow Twister, Ski Doo Blizzard, Arctic Cat Z OR EXT).
- 2. Entries will be segregated into classes based upon engine cooling (i.e. Fan, Free-air, Liquid).

#### **SUGGESTED CLASSES**

| STOCK 250 | 264cc maximum |
|-----------|---------------|
| STOCK 300 | 317cc maximum |
| STOCK 340 | 358cc maximum |
| STOCK 440 | 464cc maximum |
| STOCK 650 | 680cc maximum |
| STOCK 800 | 836cc maximum |

#### **ENGINE**

- 1. The engine must be OEM-for-the-model and year.
- 2. Engine, engine mounts and exhaust must remain in original OEM-for-the-model locations (of the chassis).
- 3. Any internal modifications allowed to the engine.
- 4. No external modifications allowed. Engine must maintain OEM-for-the-model appearance.
- 5. Engine bore size may be increased up to class limit (see above).
- 6. Aftermarket pistons allowed.
- 7. Intake concept (for the engine) must be maintained (i.e., piston port, reed valve, etc.)
- 8. Any round slide carburetor from a stock qualified snowmobile is allowed. Flat slide carburetors not allowed. Air intake silencers (air boxes) may be removed.
- 9. Cooling system concept (for the engine) must be maintained and fully functioning (i.e., free-air, fan, etc.).
- 10. Must be naturally aspirated.
- 11. OEM-for-the-model exhaust system must be used.
- 12. The only legal ignitions will be OEM 1985 and older. All ignitions must be derived from a stock qualified model 1985 and older, or a designated aftermarket replacement of the original component.
- 13. Programmable ignitions are not allowed.

#### **DRIVE**

- 1. Any snowmobile brand OEM primary clutch allowed.
- 2. Secondary clutch must be OEM-for-the-model chassis.
- 3. Chain case must be OEM. For model and year.
- 4. Chain case may be moved up to two inches.
- 5. Any track drive shaft and track drive sprockets may be used.
- 6. Track drive shaft may be relocated a maximum distance of 2 inches.
- 7. For chassis without jackshaft, a jackshaft may not be added.
- 8. Jackshaft models must use OEM for the model jackshaft.
- 9. Brake components may be replaced. Must be commercially available and not modified.

#### SKI SUSPENSION AND STEERING

- 1. Skis must be OEM-for-the-model and year or an exact aftermarket replacement.
- 2. Leaf springs must be steel and functional.
- 3. Ski spreaders allowed. Maximum increase 3 inches (each ski).
- 4. Only oil filled shocks can be used on the skis. Shocks must mount in original position. (No Gas Shocks)
- 5. Spindles must be enclosed.
- 6. No Cobra skis allowed.
- 7. Steering column must be OEM-for-the-model chassis. The handlebars and/or handlebar mounting bracket may be replaced.
- 8. Any commercially available handlebar allowed.

# **TRACK SUSPENSION**

- 1. Any track suspension from a stock qualified, 1985 or older model is allowed. Suspension must be used with no modification allowed. Marginal snow wheels can be added or deleted.
- 2. Remote Adjusters are not allowed.

# TRACK AND TRACTION

- Any commercially available one-piece molded rubber track allowed. Track must fit within the confines of the tunnel without modification to track.
- 2. The track must be used as produced by the molder of the track. No cutting or other modifications allowed.

#### **FRAME AND BODY**

- 1. Frame must be OEM for the year and brand.
- 2. No modifications allowed to frame.
- Hood must be OEM-for-the-model.
- 4. Windshield may be modified, replaced, or removed.
- 5. Headlight must be taped or removed and blocked with like material.
- 6. Fuel tank must be OEM-for-the-model and year or an exact aftermarket replacement.
- 7. Seat must maintain OEM contour and stock appearance for the model. Minimum seat thickness is 3 inches.

# **SUPER STOCK**

In stock and stock-based classes, no change or modification is allowed unless specifically allowed by these rules. If these rules do not specifically allow a change or modification, then it must be assumed that the change or modification is not allowed.

- 1. Any stock qualified LEAF SPRING MODEL 1985 or older is eligible.
- 2. Entries will be segregated into classes based upon engine cooling (i.e., Fan, Free-air, Liquid).

#### SUPERSTOCK CLASSES

| SUPER STOCK 300 | 317cc maximum |
|-----------------|---------------|
| SUPER STOCK 340 | 358cc maximum |
| SUPER STOCK 440 | 464cc maximum |
| SUPER STOCK 800 | 836cc maximum |

#### **ENGINE**

- 1. The engine must be OEM-for-the-model and year.
- 2. Engine, engine mounts and exhaust must remain in original OEM locations for the chassis used in competition.
- 3. Any internal modifications allowed to the engine. Cylinder head hold down kits allowed. Heads may not be changed to accept hold down kit. (Hold downs not allowed in IFS Superstock)
- 4. No external modifications allowed. Engine must maintain OEM-for-the-model appearance. (One timing hole is allowed)
- 5. Engine may only be bored to the class limit from which it is derived. No Stroke change is allowed. (No Sleeving Down)
- 6. An engine support may be added between engine and frame.
- 7. Existing Super Stock 300 class sleds that are built from 250 CC engines with designs that increase the displacement to a maximum of 317 CC will continue to be allowed. This is the only class that this practice is approved in. No other classes may be increased beyond the allowable overbore for the class derived from. (Does not apply to IFS Superstock)
- 8. Aftermarket pistons allowed.
- 9. Intake concept (for the engine) must be maintained (i.e., piston port, reed valve, etc.)
- 10. Round slide Mikuni carburetors from a stock qualified snowmobile only. No other carburetors allowed. No Flat slide/D.slide, or "peanut" carburetors allowed. Air intake silencers (air boxes) may be removed.
- 11. Cooling system concept (for the engine) must be maintained and fully functioning (i.e., free-air, fan, etc.).
- 12. Must be naturally aspirated.
- 13. OEM-for-the-model and year exhaust system must be used.
- 12. Any 1985 and prior OEM ignition allowed.

#### **DRIVE**

- 1. Any snowmobile brand OEM primary clutch allowed. (no quick change clutches allowed)
- 2. Any snowmobile brand OEM secondary clutch allowed. No roller secondary clutches allowed.
- 3. Chain case must be OEM for the make and model.
- 4. Chain case may be moved up to 2 inches. (Does not apply to IFS Superstock)
- 5. Any track drive shaft and track drive sprockets allowed.
- 6. Track drive shaft may be relocated a maximum distance of 2 inches. (Does not apply to IFS Superstock)
- 7. For chassis without jackshaft, a jackshaft may not be added.
- 8. Jackshaft models may use any jackshaft. (Superstock IFS No titanium jackshafts allowed)
- 9. Brake components may be replaced. Must be commercially available and not modified.

#### SKI SUSPENSION AND STEERING

- 1. Skis must be aluminum or steel.
- 2. Leaf springs must be steel and functional. Leaf spring minimum length: 20 inches. (Does not apply to IFS Superstock)
- 3. Shock absorbers must be oil only, gas shock absorbers not allowed. (Superstock IFS, any hydraulic or gas single body shock allowed, no remote reservoir shocks allowed.)
- 4. Spindles and cross member ends must be enclosed.
- 5. Ski spreaders allowed. Maximum increase 3 inches (each ski). (Does not apply to IFS Superstock)
- 6. Any OEM or commercially available spindle is allowed. No modification to the spindle housing is allowed.
- 7. No Cobra skis allowed. (Does not apply to IFS Superstock)
- 8. Steering column must be OEM-for-the-model (chassis). The handlebars and/or handlebar mounting bracket may be modified or replaced.
- 9. Any commercially available handlebar allowed.

#### TRACK SUSPENSION

1. Remote adjustors are not allowed. (Superstock IFS, any hydraulic or gas single body shock allowed, no remote reservoir shocks allowed.)

2. Any OEM track suspension from a stock qualified, 1985 or older model is allowed. Original cleat track suspensions may be modified to fit required rubber tracks. Suspension limiting devices may be added. Wheels may be added, changed, or removed. Wheels must remain OEM in size and material, no billet wheels allowed. (Superstock IFS 1995 or older OEM suspensions allowed.)

#### TRACK AND TRACTION

- 1. Any commercially available one-piece molded rubber track allowed. Track must fit within the confines of the tunnel without modification to
- The track must be used as produced by the molder of the track. No cutting or other modifications allowed.

#### FRAME AND BODY

- Frame must be OEM for the year and brand.
- Frame reinforcement allowed. Frame must maintain stock dimensions.
- Hood must be OEM-for-the-model. Windshield may be modified, replaced, or removed.
- Headlight must be taped or removed and blocked with like material.
- Any fuel tank may be used but must remain in stock location.
- Any seat may be used but must remain in the original location. Seat must retain 3 inches of thickness.
- No adding of holes to belly pan or hood for cooling purposes. All holes to be blocked that are not from original factory design

Any 1971 or older air-cooled, stock qualified, or OEM racing snowmobile is eligible for this class.

# **RELIC MOD**

#### SUGGESTED CLASSES

| RELIC Single | 358 max. Fan/FA |
|--------------|-----------------|
| RELIC 340    | 358cc maximum   |
| RELIC 440    | 464cc maximum   |
| RELIC 650    | 680cc maximum   |
| RELIC 800    | 836cc maximum   |

#### **ENGINE**

- The engine must be OEM-for-the-model. Engine must be from 1971 production or earlier. (Example 1970)
- Engine, engine mounts and exhaust must remain in original OEM locations for the chassis used in competition.
- Any internal modifications allowed to the engine.
- External modifications allowed.
- Intake and exhaust concept must be maintained. 5.
- Engine bore size may be increased up to class limit (see above). 6.
- Aftermarket pistons allowed.
- Intake concept must be maintained (i.e., piston port, reed valve, etc.).
- Any round slide carburetor from a stock qualified snowmobile is allowed. Flat slide carburetors allowed. Fuel injection not allowed. 9.
- Air intake silencers (air boxes) may be removed. 10.
- Any exhaust allowed. A commercially available silencer is required. 11.
- 12. No liquid cooling allowed.
- Must be naturally aspirated. 13.
- Torque stops may be added.

#### DRIVE

- Any snowmobile brand OEM primary clutch allowed.
- Any snowmobile brand OEM secondary clutch allowed. No roller secondary clutches allowed.
- Any OEM chain case from a stock qualified snowmobile, 1985 or older model is allowed. Chain case may be moved up to 2 inches.

  Any track drive shaft and track drive sprockets allowed. 3.
- 4.
- Track drive shaft may be relocated a maximum distance of 2 inches.
- For chassis without jackshaft, a jackshaft may not be added. This rule will be strongly enforced to bring integrity to the class.
- Jackshaft models may use any jackshaft.
  Brake components may be replaced. Must be commercially available and not modified.

# **SKI SUSPENSION AND STEERING**

- Skis must be steel or aluminum.
- Leaf springs must be steel and functional.
- 3. Ski spreaders allowed. Maximum increase 3 inches (each ski).
- 4. No Cobra skis allowed.
- Any OEM steel steering column may be used. The handlebars and/or handlebar mounting bracket may be modified or replaced.
- Any commercially available handlebar allowed.

#### TRACK SUSPENSION

- 1. Any OEM track suspension from a stock qualified, 1985 or older model is allowed. Original cleat track suspensions may be modified to fit required rubber tracks, Wheels may be added changed or removed. If replaced must be of same size and material as original OEM type wheels. No billet wheels.
- 2. Remote adjustors are not allowed.

# TRACK AND TRACTION

- Any commercially available one-piece molded rubber track allowed. Track must fit within the confines of the tunnel without modification to track.
- The track must be used as produced by the molder of the track. No cutting or other modifications allowed.

#### FRAME AND BODY

- Frame must be OEM-for-the-model.
- Frame reinforcement allowed. Frame must maintain stock dimensions. Tunnel may be lengthened for fitment of rubber track and close off panel.
- Hood must be OEM-for-the-model.
- Windshield may be modified, replaced, or removed.
- Headlight must be taped or removed.
- Any snowmobile fuel tank may be used.
- Seat must maintain OEM contour and stock appearance for the model. Minimum seat thickness is 3 inches

# SPORT MOD

- 1. Any 85 or older Stock Qualified or limited production race model with leaf springs is allowed.
- 2. Engine & mount must remain in original location.
- 3. No Pro Mod Drivers allowed (except single-cylinder class drivers).

#### SUGGESTED CLASSES

| SPORT MOD 300 | 317cc maximum |
|---------------|---------------|
| SPORT MOD 340 | 358cc maximum |
| SPORT MOD 440 | 464cc maximum |
| SPORT MOD 800 | 836cc maximum |

# **ENGINE**

- The engine must be OEM-for-the-model. Engine must be 1985 production or older.
- Engine and engine mounting plate and mounts must remain in original OEM location for the model.
- Any internal modifications allowed to the engine. 3.
- External modifications allowed.
- Intake and exhaust concept must be maintained.
- Engine bore size may be increased up to class limit (see above). 6.
- 7.
- Aftermarket pistons allowed.
  Intake concept must be maintained (i.e., piston port, reed valve, etc.). 8.
- Any round slide carburetor from a stock qualified snowmobile is allowed. Flat slide carburetors allowed. Fuel injection not allowed.
- 10.
- Air intake silencers (air boxes) may be removed. Any exhaust allowed. A commercially available silencer is required. 11.
- No liquid cooling allowed. 12.
- Must be naturally aspirated.

### **DRIVE**

- Any snowmobile brand OEM primary clutch allowed. Any snowmobile brand OEM secondary clutch allowed. No roller secondary clutches allowed.
- Any OEM chain case from a stock qualified snowmobile 1985 or older is allowed. 3.
- Jackshaft installation allowed. 4.
- Track drive shaft may be relocated.
- Any track drive shaft and track drive sprockets allowed.
- Brake components may be replaced. Must be commercially available and not modified.

# SKI SUSPENSION AND STEERING

- Skis must be steel or aluminum.
- Leaf springs must be steel and functional.
- Ski spreaders allowed. Maximum increase 3 inches (each ski).
- No Cobra skis allowed.
- Steering column must be OEM-for-the-model chassis. The handlebars and/or handlebar mounting bracket may be modified or replaced.
- Any commercially available handlebar allowed.

#### TRACK SUSPENSION

1. Any track suspension allowed.

#### TRACK AND TRACTION

- 1. Any commercially available one-piece molded rubber track allowed. Track must fit within the confines of the tunnel without modification to
- The track must be used as produced by the molder of the track. No cutting or other modifications allowed.

#### FRAME AND BODY

- Frame must be OEM-for-the-model. Frame must originate from 1985 production or older. No reproduction frames allowed.
- Frame reinforcement allowed. Frame must maintain stock dimensions.
- Hood must be OEM-for-the-model.
- Windshield may be modified, replaced, or removed.
- Headlight may be removed.
- Any OEM or aftermarket replacement snowmobile tank.
- Any seat allowed.

# **SUPER MOD**

The rules for this class are froze except for safety requirements) for a period of three (3) years. The next time the rules will be open for change is the spring rules meeting of 2025 for the 2026 season.

- 1. Any 1985 or older leaf spring models allowed. 1972 and 73 Chaparrals also allowed.
- 2. Chaparrals must maintain OEM front- end dimensions and use designated oil only shocks (no gas shocks).
- 3. On Chaparral's, sway bar must be used in OEM location. A larger diameter sway bar may be used. To mount a larger diameter sway bar, the location may be moved up or down to clear drive.

#### SUGGESTED CLASSES

| 264cc maximum |
|---------------|
| 317cc maximum |
| 358cc maximum |
| 464cc maximum |
| 680cc maximum |
| 836cc maximum |
|               |

- The engine must be OEM for the brand and 1985 production or earlier.
- Any 1985 cylinder for the brand may be used. Liquid cylinders not allowed in free air classes. Cylinders must carry original identifying numbers to indicate cylinder type and production build. No cylinders of any type newer than 1985 may be used.
- Crankcase and cylinders must be from the same stock qualified 1985 or older brand. Must retain the original number of cylinders.
- Internal modifications allowed.
- External modifications allowed.
- Crankcase may be modified internally provided the engine remains its external stock appearance and dimension except as noted in these rules.
- Reed block cages may be added to cylinders or crankcase.
- Engine bore size may be increased up to class limit (see above).
- Any round or flat slide, or D-slide snowmobile carburetor allowed. Fuel injection is not allowed.
   Air intake silencers (air boxes) may be removed.
   Any exhaust allowed. A commercially available silencer is required.

- 12. Must be naturally aspirated.

#### DRIVE

- Any primary clutch allowed.
- Any secondary clutch allowed. Roller secondary clutches allowed.
- Any OEM snowmobile chain case or belt drive system allowed.
- Jackshaft installation allowed.
- Any track drive shaft and track drive sprockets allowed.
- Track drive shaft may be relocated.
- Brake components may be replaced. Must be commercially available and not modified.
- 8. If brakes are relocated to front drive shaft any external components must be properly shielded to avoid driver contact.

#### SKI SUSPENSION AND STEERING

- Skis must be steel or aluminum.
- 2. Leaf springs must be steel and functional.
- 3. Ski spreaders allowed. Maximum increase 3 inches (each ski).
- 4. No Cobra skis allowed.
- 5. Any commercially available handlebar or steering column allowed.

#### TRACK SUSPENSION

- 1. Any track suspension allowed.
- 2. Remote adjustors are not allowed.

#### TRACK AND TRACTION

- Any commercially available one-piece molded rubber track allowed. Track must fit within the confines of the tunnel without modification to track.
- 2. The track must be used as produced by the molder of the track. No cutting or other modifications allowed.

# **FRAME AND BODY**

- 1. Bulkhead must be an original bulkhead, or a reproduction of an original bulkhead.
- 2. Frame must 1985 and older or a 1985 or older reproduction.
- 3. Frame reinforcement allowed.
- 4. Frame may be widened up to a 40" center-to-center carbide width. (Hood and belly pan can be widened to cover increased width)
- 5. Frame/front axle assembly must be enclosed in belly pan, hood assembly, or side pods.
- 6. Hood must be OEM for the brand, or a same dimension replica. These panels must be OEM in appearance, less any scoops, vents, naca ducts, or air direction devices. The additional devices are not to exceed the total width of the snowmobile. Windshields cannot extend past the front bumper or extend rearward beyond the handlebars.
- 7. Windshield may be modified, replaced, or removed.
- 8. Headlight may be removed.
- 9. Any fuel tank may be used.
- 10. Any seat allowed.

# PRO MOD

- 1. Any 1985 or older Stock Qualified or OEM production racing snowmobile leaf spring models allowed.
- 1972 and 73 Chaparrals also allowed.
- 3. Chaparrals must maintain OEM front-end dimensions and use designated oil only shocks (no gas shocks).
- 4. On Chaparral's, sway bar must be used in OEM location. A larger diameter sway bar may be used. To mount a larger diameter sway bar, the location may be moved up or down to clear drive.

#### SUGGESTED CLASSES

| PRO MOD 250 | 264cc maximum |
|-------------|---------------|
| PRO MOD 300 | 317cc maximum |
| PRO MOD 340 | 358cc maximum |
| PRO MOD 440 | 464cc maximum |
| PRO MOD 650 | 680cc maximum |
| PRO MOD 800 | 836cc maximum |

#### **ENGINE**

- 1. The engine must be OEM for the brand and 1985 production or earlier.
  - . Any 1985 cylinder for the brand may be used. Liquid cylinders not allowed. Cylinders must carry original identifying numbers to indicate cylinder type and production build. No cylinders of any type newer than 1985 may be used.

    Any internal or external modifications allowed to the engine. No adding of reed valves, original intake concept must be maintained.
- 3. Engine bore size may be increased up to class limit (see above).
- 4. Any OEM Head allowed (No Billet Heads)
- Internal modifications allowed.
- External modifications allowed.
- 6. Any round slide or flat slide snowmobile carburetor allowed. Fuel injection is not allowed.
- Air intake silencers (air boxes) may be removed.
- 8. Any exhaust allowed. A commercially available silencer is required.
- 9. Must be naturally aspirated.
- 10. Fan cooled engines cannot be revised to Free Air concept.

# **DRIVE**

- Any primary clutch allowed.
- Any secondary clutch allowed. Roller secondary clutches allowed.
- Any OEM snowmobile chain case or belt drive system allowed.
- Jackshaft installation allowed.
- Any track drive shaft and track drive sprockets allowed.
- Track drive shaft may be relocated.
- Brake components may be replaced. Must be commercially available and not modified.
- If brakes are relocated to front drive shaft any external components must be properly shielded to avoid driver contact.

# **SKI SUSPENSION AND STEERING**

- 1. Skis must be steel or aluminum.
- Leaf springs must be steel and functional.
- Ski spreaders allowed. Maximum increase 3 inches (each ski).
- No Cobra skis allowed.
- Any commercially available handlebar or steering column allowed.

# **TRACK SUSPENSION**

- 1. Any track suspension allowed.
- 2. No remote adjusters allowed.

#### TRACK AND TRACTION

- Any commercially available one-piece molded rubber track allowed. Track must fit within the confines of the tunnel without modification to track.
- The track must be used as produced by the molder of the track. No cutting or other modifications allowed.

#### FRAME AND BODY

- Frame must 1985 and older or a 1985 or older reproduction. 1.
- 2. Frame reinforcement allowed.
- 3. Frame may be widened up to a 40" center-to-center carbide width. (Hood and belly pan can be widened to cover increased width)
- Frame/front axle assembly must be enclosed in belly pan, hood assembly, or side pods. 4.
- Windshield may be modified, replaced, or removed.
- 6. Headlight may be removed.
- Any fuel tank allowed.
- 8. Any seat allowed.

# **IFS SNO PRO**

- Only 1982 or older IFS single-track limited production OEM racing snowmobiles allowed. No non-OEM, aftermarket or custom designs allowed.
- No Champ or Sprint chassis allowed.
- Reproduction chassis are allowed but must be built using exact measurements of bulkhead of the original production snowmobile. (i.e., A reproduction 78 IFS Ski-Doo must have tubular construction with the same measurements of the original 78 IFS Ski-Doo race snowmobiles.)

#### SUGGESTED CLASSES

| SNO PRO 250 | 264cc maximum |
|-------------|---------------|
| SNO PRO 340 | 358cc maximum |
| SNO PRO 440 | 464cc maximum |

#### **ENGINE**

- The engine brand need not match the chassis brand.
- Any 1985 and older snowmobile engine is allowed.
- No variable timing exhaust valves allowed. Any internal modifications allowed to the engine.
- External modifications allowed.
- Intake and exhaust concept must be maintained.
- Engine bore size may be increased up to class limit (see above).
- Any round or flat slide snowmobile carburetor allowed. Fuel injection is not allowed.
- Any exhaust allowed. A commercially available silencer is required.

- 10. Must be naturally aspirated.
  11. The "250 Square Rotax" engine will be legal for Sno Pro 250 class.
  12. Rave cylinders, with the "Rave Valve" locked down will be legal for Sno Pro classes.

#### **DRIVE**

- Any primary clutch allowed. Any secondary clutch allowed. Roller secondary clutches allowed.
- Chain case must be in OEM location.
- Jackshaft must remain in the OEM-for-the-model location.
- Any track drive shaft and track drive sprockets allowed.
- Brake components may be replaced. Must be commercially available and not modified.

# SKI SUSPENSION AND STEERING

- Skis must be steel or aluminum.
- Any commercially available handlebar allowed.
- Steering column must be in OEM for the model location. 3.
- Any shock absorbers allowed.
- Sway bar may be replaced with a larger diameter sway bar. 5.
- Maximum overall width is 45 inches.

#### **TRACK SUSPENSION**

- 1. Any track suspension allowed.
- 2. Remote adjustors are not allowed.

#### TRACK AND TRACTION

- Any commercially available one-piece molded rubber track allowed. Track must fit within the confines of the tunnel without modification to track.
- The track must be used as produced by the molder of the track. No cutting or other modifications allowed.

#### **FRAME AND BODY**

- Maximum snowmobile width 45 inches.
- Hood must be OEM-for-the-model.
- Shock and sway bar must stay in original locations.
- Windshield may be modified, replaced, or removed.
  Fuel tank must be OEM-for-the-model or an OEM or aftermarket replacement snowmobile tank.
- Any seat allowed.
- Reproduction tunnels and tunnel extensions allowed.

# IFS SNO PRO X

In the X classes, IFS Sno Pro rules apply unless otherwise stated here.

#### SUGGESTED CLASSES

| SNO PRO 250X | 264cc maximum |
|--------------|---------------|
| SNO PRO 340X | 358cc maximum |
| SNO PRO 44OX | 464cc maximum |

### **ENGINE**

- The engine brand need not match the chassis brand.
- External modifications limited to the addition of a reed valve system to a piston port engine only.
- Any round or flat slide, or D-slide snowmobile carburetor allowed. Fuel injection is not allowed.

- No variable timing exhaust valves allowed.
   The "250 Square Rotax" engine will be legal for Sno Pro 250 class.
   Rave cylinders, with the "Rave Valve" locked down will be legal for Sno Pro X class.

#### **DRIVE**

- 1. Jackshaft must remain in the OEM location for the model.
- Any OEM for the brand chain case may be used.

  Track drive axle must be within 2 inches of the OEM-for-the-model location.

#### **BRAKES**

1. If brakes are relocated to front drive shaft any external components must be properly shielded to avoid driver contact.

#### SKI SUSPENSION AND STEERING

- Sway bar and shock absorber locations may be changed.
- Sway bar may be replaced.

#### FRAME AND BODY

1. Any 82 or older Sno Pro hood allowed.

# **MOD STOCK**

#### **Suggested Classes:**

| M S 300 | 300 cc | 317cc Max |
|---------|--------|-----------|
| M S 340 | 340 cc | 358cc Max |
| M S 440 | 440 cc | 464cc Max |

Any 1985 or older, stock qualified or limited production racing snowmobile with leaf springs is eligible. Entries will be segregated into classes based upon engine cooling (i.e., Fan, Free-air, Liquid

#### **ENGINE**

- 1. Engine must be OEM for the brand and 1985 production or earlier.
- 2. Engine and engine mounting plate and mounts must remain in original OEM location for the model.
- 3. Any internal modifications are allowed to the engine. (No Sleeving down).
- 4. Limited external modifications are allowed to the engine. Original engine concept must be maintained, for example. Piston port, Reed valve, etc.
- 5. Engine bore size may be increased up to class size.
- 6. Any carburetor is allowed. Flat slide carburetors are allowed.
- 7. Any exhaust system is allowed.

#### DRIVE

- 1. Any OEM primary clutch is allowed.
- 2. Any OEM secondary clutch is allowed. Roller secondary clutches are allowed.
- 3. Any OEM 85 and older chain case is allowed.
- 4. Any OEM 85 older track drive shaft is allowed. Any track drive sprocket may be used.
- 5. Track drive shaft may be relocated a maximum distance of two inches from OEM location
- 6. Brake components may be replaced with commercially available unaltered components.

# **SKI SUSPENSION AND STEERING**

- 1 Any aluminum extrusion replacement ski may be used which must maintain stock configuration. Leaf spring minimum length: 20 inches.
- 2. Exotic modifications are not allowed. If a shock absorber is used, it must be an emulsion type shock with only with direct linkage between spindle and ski as OEM design. No internal floating piston type or high-pressure gas shocks are allowed.
- 3. Any OEM steel steering column may be used. The handlebars and/or handlebar mounting bracket may be modified or replaced.
- 4. Ski spreaders up to 3" (inches) per side allowed.
- 5. Steering systems must remain in OEM location. No relocated steering rods, steering frogs, or spindle arms allowed. Steering that was not located below the chassis OEM may not be relocated.

#### TRACK SUSPENSION

- 1. Any OEM track suspension from a stock qualified, 1985 or older model is allowed. Wahl or other aftermarket suspensions are not allowed. Original cleat track suspensions may be modified to fit required rubber tracks. Suspension limiting devices may be added. Wheels may be added, changed, or removed but must retain original OEM size and material. No billet wheels.
- 2. No lightening of the rails allowed.

### TRACK AND TRACTION

- 1. Any commercially available one-piece molded rubber track allowed. Track must fit within the confines of the tunnel without modification to track.
- 2. The track must be used as produced by the molder of the track. No cutting or other modifications allowed.

### **FRAME AND BODY**

- 1. Frame must match the brand.
- Stock spindle width must be maintained. No offsets as measured from center of tunnel to center of spindles.
- 3. Hoods must be OEM for the model, or an exact replacement.
- 4. Any fuel tank is allowed.
- 5. Any seat is allowed.
- 6. Brake components may be replaced. Must be commercially available and not modified.
- No "Porter" models allowed.

#### **SPECIALTY CLASSES**

Special sanctions and specialty classes must be approved in writing by ISR and the rules committee before competition.

1. Specialty classes can be any Vintage Oval Competition or class that does not fall under Vintage Oval class structure but meets established safety standards, applicable laws and complies with approved insurance coverage.

Specialty classes may be added from time to time.

# MOD FAN SINGLE

- 1. Any stock qualified leaf spring, fan-cooled, single cylinder non-race model allowed.
- 2. The engine and chassis must be same brand.
- 3. Recommend 340 cc maximum.

#### **ENGINE**

- 1. Engine, exhaust, and mounts must remain in OEM location for the chassis.
- 2. Internal modifications allowed to the engine.
- 3. Engine bore size may be increased up to class limit.
- 4. Intake concept must be piston port.
- 5. Any carburetor from a stock qualified snowmobile is allowed. Flat slide carburetors and fuel injection not allowed.
- 6. Air intake silencers (air boxes) may be removed.
- 7. Engine must be functionally fan-cooled.
- 8. Must be naturally aspirated.

### **DRIVE**

- 1. Any clutches allowed.
- 2. Drive shaft may be relocated.
- 3. Any track drive shaft and track drive sprockets allowed.
- 4. Brake components may be replaced. Must be commercially available and not modified.

# SKI SUSPENSION AND STEERING

- 1. Skis must be steel or aluminum.
- 2. Steering column must be OEM-for-the-model chassis. The handlebars and/or handlebar mounting bracket may be replaced.
- 3. Any commercially available handlebar allowed.

# **TRACK SUSPENSION**

1. Any track suspension

# TRACK AND TRACTION

- 1. Any commercially available one-piece molded rubber track allowed. Track must fit within the confines of the tunnel without modification to track
- 2. The track must be used as produced by the molder of the track. No cutting or other modifications allowed.

#### FRAME AND BODY

- 1. Frame must be OEM-for-the-model.
- 2. Frame reinforcement allowed.
- May shorten or lengthen for track length.
- Hood must be OEM for the make.
- 5. Windshield may be modified, replaced, or removed.
- Headlight may be removed.
- 7. Fuel tank must be OEM-for-the-model or an OEM or aftermarket replacement snowmobile tank.

# WCDC Specialty Class 440 Liquid IFS 1996 and older

# STOCK LIQUID 440 IFS 1996 AND OLDER

The Intent of this class is to allow a lower budget racing and to garner interest with younger generations.

All snowmobiles must conform to the General Snowmobile Rules and Requirements and adhere to all Safety Rules and Requirements, in appropriate forward sections.

This is a stock-based class, no modifications allowed unless specifically stated in this section.

**General Class Rules** 

Any 1996 or older 440 IFS Stock Qualified Snowmobile, No limited production or race only models.

# **ENGINE**

- 1. No component of the engine may be altered, changed, or enlarged from the engine manufacturer's original Stock specifications, nor may any additional components be added to the engine.
- 2. Blueprinting will not be allowed. No removal of material whatsoever will be allowed. This is to include polishing, port matching, deburring, glass or sand blasting surfaces or material removal for the purposes of engine balancing or other reasons.
- 3. Must retain stock bore and stroke.
- 4. OEM or OEM style replacement pistons are allowed for replacement. Pistons may be up to .020 (.5mm) overbore. Pistons must be OEM or SPI replacements only. No other brand pistons allowed.
- 5. Aftermarket engine gaskets may be used, but original factory spec thickness is required. No changes in engine dimensions can be made by gasket adjustments.
- 6. Only original type gasket materials are allowed for engine assembly.
- 7. No engine update or performance kits/options allowed.
- 8. Oil injection pumps may be removed.
- 9. Only OEM carburetors allowed. Must be OEM for year, make and model.
- 10. Exhaust must be used as produced and OEM for the year make and model.
- 11. The air box may be removed.

#### **DRIVE**

- 1. Primary and secondary clutch must be OEM for the make, model and Year and as produced. Clutch components may be changed.
- 2. Chain case must be OEM for the year, make and model, and in the OEM location, chain and gearing may be changed.
- 3. Track drive shaft and jackshaft must be OEM for the year, make and model with no alterations. Speedometer may be defeated.
- 4. Brakes may be changed with OEM components, must remain in the stock location.

#### SKI SUSPENSION AND STEERING

- 1. Any legal ski allowed.
- 2. Maximum 6-inch carbide.
- 3. Any steel suspension springs may be used.
- 4. Front end may be lowered by means of limiters or shock collars, but must have functional travel.
- 5. Torsion bar must be OEM for the model and in the stock mounting location.
- 6. Shocks must be an emulsion type welded steel body, non-rebuildable non-gas shock.
- 7. Steering column must be OEM and in the stock location for the model, handlebars and or handle mount may be changed ,and a left side hook may be added.

# TRACK SUSPENSION

·

- 1. Suspension must be OEM for the year, make and model
- 2. Suspension must be used as produced; front shock may be defeated but must remain in place.
- 3. An adjustable limiter may be added/used.
- 4. Marginal snow wheels may be replaced with OEM type and diameter.
- 5. A lube system may be added.
- 6. Remote adjusters are not allowed.

#### TRACK AND TRACTION

1.Track must be OEM or a Replacement track of same size and dimensions. No R type tracks. Track may not be altered in any manner, other than the addition of traction devices, no hooker kits allowed.

#### FRAME AND BODY

- 1. Frame must be OEM for Year, make, and model, no alteration or reinforcing allowed.
- 2. Only Stock mounting locations allowed for suspension components, no drilling or moving. Original buck plates must be used in original locations and must use original drilled, or center marked hole in the buck plate. No rivet holes may be enlarged or used as a suspension mounting point.
- 3. Hood and belly pan must be OEM for the year, make, and model.
- 4. Seat and Gas tank must be OEM for the year make and model, seat may be recovered. Gas tank cover upholstery may be removed.
- 5. Dashes and gauge pods must be in place.
- 6. Windshields may be used or cut down but must be in the stock mounting location.
- 7. Headlights may be removed or covered; Headlight must not be functional.
- 8. Foot baskets are not allowed.
- 9. No carbon fiber or titanium components allowed.
- 11. Sound deadening material may be removed.
- 12. Snowmobile must be within 20 pounds of the filed weights for the model.

# **IGNITION AND ELECTRICAL**

6. In all classes RED LED Taillights must be illuminated whenever the snowmobile is on the racing surface, whether the engine is running or not. Taillight must be a minimum of 8 sq in. of continuous illuminated LED surface, or a production LED taillight. In addition, the sled must have an illuminated LED strip running across the left side of the tunnel, from the rear corner of the tunnel towards the front of the sled a minimum of 8" (inches) in length. [on left side, near top of tunnel, RED in color] This is highly recommended for the 2025 season, and will be mandatory in the 2026 season. Tail-light failure during the race is not subject to disqualification.

# **SUPERSTOCK IFS**

Engine packages as follows in matrix.

| SUPER STOCK IFS 540 | 540cc If triple cylinder, must be piston port. |
|---------------------|--|
| SUPER STOCK IFS 600 | 600cc If triple cylinder, must be piston port. |
| SUPER STOCK IFS 700 | 700cc If triple cylinder must be piston port.  |
|                     |  |
|                     |  |

#### YEAR LIMITATIONS

Any OEM stock production IFS sled 1995 or older is legal for this class.

# **ENGINE**

- 1. Maximum over bore .040 or 1 MM.
- 2. Exhaust must be used as produced and OEM for the year make and model.

# **IFS SKI AND SUSPENSION**

1. No remote reservoir shocks allowed. Suspension must retain original dimensions, mounting locations, and design.

#### **REAR SUSPENSION**

1. No remote reservoir shocks allowed. Rear suspension must retain original dimensions and design.

# Mod Stock IFS

# **YEAR LIMITATIONS**

Any OEM stock production IFS sled 1995 or older is legal for this class.

- 1. All general rules in Mod Stock apply to this class.
- 2. Any silenced exhaust allowed.
- 3. If Mod Stock rules do not specifically allow a change or modification, then it us understood the change is not allowed.
- 4. Engine Package Matrix is displayed below.

| Mod STOCK IFS 540 | 540 cc<br>If triple cylinder, must<br>be piston port. |
|-------------------|---|
| MOD STOCK IFS 600 | 600cc If triple cylinder, must be piston port.        |
| MOD STOCK IFS 700 | 700cc If triple cylinder must be piston port.         |

# **PVR Specialty Classes**

# PVR IFS 380 Stock Single Pipe PVR 380 MOD FAN IFS

# STOCK / PVR PURE STOCK Click Here

# **Suggested Classes:**

250IFSX/380X Sprint
Pro Mod 340 Single Fan
Super Seniors 250 Super Stock
Seniors 340 Super Stock
Mod Stock Classes 74 and older.
Women's Super-Stock 340 F/A-Fan
Master's 340 Pro Mod
Junior 10-13 250cc Super Stock
Junior 14-15 340cc Super Stock
Junior 16-17 340cc Super Stock
0-440cc Pure Stock IFS Fan

0-504cc Pure Stock IFS Fan
Pro Mod 340 Single Fan Any stock qualified 1973 or older leaf spring, fan cooled, single cylinder 340cc maximum engine nonrace model snowmobile is eligible.

#### COMBINED DIVISION CLASSES

Pro Mod 340 Single Fan, Women's Pro Mod 340 Single, Single F/A Relic Mod 340. No separate scoring.

Women's Super-Stock 340 Free Air This class is for women drivers only. Super Stock rules apply. Maximum 340cc free air or 440 fan cooled engines is allowed.

Master's Drivers must be a minimum of 50 years old to compete in this class. Active Super Mod drivers are not eligible. Pro Mod (1985 and older) rules apply but may run up to a 1985 snowmobile. Maximum 340cc free air engine is allowed.

Master's IFS Sno Pro Drivers must be a minimum of 50 years old to compete in this class. IFSX Sno Pro Rules apply, 340cc maximum. Formula 500 rules apply for f500 sleds to compete.

Seniors Drivers must be a minimum of 60 years old to compete in this class. Active Pro Mod & Super Mod drivers are not eligible. Super Stock Free Air rules apply. Maximum 340cc engine is allowed.

#### Super Mod

Super Mod Liquid sleds are eligible for Super Mod 800 Free Air Class.
Super mod 250 liquid sleds can run in 300 Super mod free air.
Super Mod Liquid 250 sleds can run in Super Mod Free Air 340 class.
Super Mod Liquid 340 sleds can run in Super Mod Free Air 440 class.
Super Mod Liquid 440 sleds can run in Super Mod Free Air 800 class.
(Please add to print so it is clearly understood)

(The liquid Super Mods are few, as they can only run one class. This gives more value to building a sled as you can run it in more places)

# **Stock Single Fan**

Any stock qualified leaf spring 1973 or older fan cooled snowmobile is eligible. No limited production or race models are allowed.

#### **ENGINE**

- 1. Engine must be OEM for the model.
- 2. Engine, engine mounts, and exhaust must remain in original OEM location for the chassis
- 3. Any internal modifications are allowed to the engine.
- 4. Limited external modifications are allowed to the engine. Engine must maintain OEM appearance.
- 5. Engine bore size may be increased up to 0.060 inches over the class size. Aftermarket pistons are allowed.
- 6. Ignition must be OEM, or an OEM-type replacement.
- 7. Intake concept for the engine must be maintained.
- 8. Stock carburetor is required.
- 9. Engine must be fan cooled and fully functional.
- 10. Exhaust system must be OEM.
- 11. Original cooling concept for the engine and engine cylinders must be maintained and fully functioning.

#### **DRIVE**

- 1. Secondary clutch must be OEM.
- 2. Stock OEM primary clutch, or Comet Duster clutch, must be used. Springs, cams, and weights may be changed.
- 3. Chain case must be OEM. Chain case may be moved a maximum of one inch.
- 4. Any track drive shaft and track drive sprockets may be used.
- 5. Track drive shaft may be relocated a maximum distance of one inch from OEM location.
- 6. Brake components may be replaced with commercially available unaltered components.
- 7. If snowmobile is a jackshaft model, the jackshaft used must be OEM for the model. SKIS,

# **SUSPENSION, AND STEERING**

- 1. Skis must be OEM for the model, or an aftermarket replacement which maintains OEM design.
- 2. Only oil filled shocks may be used on the skis (no gas shocks allowed).
- 3. Steering column must be OEM for the frame.
- 4. Any commercially available handlebar or handlebar mounting column may be used.
- 5. Ski spreaders allowed with a maximum of 3" per side. No offset steering allowed. TRACK

#### **SUSPENSION**

1. Any OE track suspension from a stock qualified, 1985 or older model is allowed.

TRACK AND TRACTION 1. Rubber tracks are allowed if in good condition. NO CLEATED TRACKS allowed!

# **FRAME AND BODY**

- 1. Frame must match the brand and must maintain stock dimensions and appearance for the model.
- 2. Modifications to the frame are not allowed. Frame reinforcement is not allowed.
- 3. Hoods must be OEM for the model, or an exact replacement.
- 4. Fuel tank should be OEM, or an aftermarket replacement tank which maintains OEM design.
- 5. Seat must maintain OEM contour and stock appearance for the model with a minimum thickness of three inches.

NO EXPRESS OR IMPLIED WARRANTY OF SAFETY SHALL RESULT FROM PUBLICATION OF OR COMPLIANCE WITH THESE RULES AND REGULATIONS. THEY ARE INTENDED AS A GUIDE FOR THE CONDUCT OF THE SPORT AND ARE IN NO WAY A GUARANTEE AGAINST INJURY OR DEATH TO SPECTATORS OR PARTICIPANT

THIS ENDS THE VINTAGE ICE OVAL

# VINTAGE SNOW OVAL

# GENERAL SNOWMOBILE REQUIREMENTS: VINTAGE SNOW OVAL COMPETITION

The intent of these classes is to establish races in which all can compete at their level of personal and equipment ability. The class structure is organized in such a way as to enable as many snowmobiles as a place to successfully compete. If class rules are not followed, the class name shall not be used and the class shall be run as a specialty class with ISR's prior approval. There will be differences from circuit to circuit in choice of displacement categories, eligible models, and year breaks. Classes and rules will be reviewed annually with the classes, possibility of revisions.

VINTAGE OVAL DIVISIONS
STOCK
SUPER STOCK
MOD

GENERAL COMPETITION RULES from
Oval Sprint applies unless specified otherwise below.

# GENERAL DRIVER REQUIREMENTS

It is the responsibility of the racer to select protective equipment that will conform to ISR guidelines and provide adequate protection. Even though race rules committees and ISR develop guidelines, ISR does not endorse or guarantee specific products or manufacturers of protective equipment. Racers must rely on their own judgment in the selection of helmets and other apparel for protection and durability.

1. Full coverage helmets are mandatory. Helmets will be full protective coverage and carry the 2020 Snell Foundation Approval Code. Helmets carrying European Standard ECE 22.05 and 22.06 are also approved. This is also mandatory in the tune-up area. The helmet must be securely fastened at all times. Helmet must display original ECE, or Snell decal as provided by the manufacturer. Decals that are covered or eliminated will be cause for rejection of the helmet. Enclosed cockpit sled drivers must use a current automotive certified helmet meeting Snell SA specification. Competing with a helmet that is not the same as presented at safety inspection will result in disqualification.

# For the 2025 season the helmet must have one of the following codes: Snell Foundation code 2020, ECE 22.05, or ECE 22.06

ONE YEAR NOTICE:

For the 2026 season helmets with ECE 22.05 certification will no longer be allowed.

- 2. Regardless of driver apparel passing prior inspections, compliance with the rules must be made at post-race inspections.
- 3. (Oval, Cross Country, Enduro) It is mandatory that the driver's helmet must be a minimum of seventy five percent (75%) international or blaze orange.
- 3. For Enduro, Ice Lemans, Oval Sprint, Vintage oval, and Snow Cross: At least one hundred forty-four (144) square inches of visible area on both the driver's front and back (upper body) will be international or blaze orange in color at all events. Jackets / Pullovers / Jerseys will be tech'ed lying flat on the ground front and back. This is strongly recommended in all other types of racing.
- 4. Gloves and clothing, along with at least above ankle leather boots are mandatory (above ankle boot must have a minimum of 6 inches of leather above the ankle).
- 5. Eye protection mandatory; facemasks may be required at the starting line at the discretion of the Race Director. If corrective lenses are required to drive a motor vehicle, the driver will also be required to wear them when racing.
- 6. Hearing protection is mandatory in all non-stock classes in all types of competition. Recommended for all stock class competition.
- 7. The use of upper body protection equipment is mandatory, except for enclosed cockpits. The upper body protection must cover all body areas shown in illustration. It will protect the driver in mid-body and back areas and be capable of resisting penetration and dissipating force of impacts while absorbing the shock of most blows. Typical motocross vests do not meet this rule. Competing with upper body protection that is not the same as presented at safety inspection will result in disqualification.
- 8. Shin and knee guards are mandatory. Shin and knee guards will be worn on both legs. The shin guard must extend from the instep to above the kneecap and be constructed of an impenetrable material. Competing with shin and knee guards that are not the same as presented at safety inspection will result in disqualification.

- 9. Upper Arm Pads and Elbow pads are highly recommended in all forms of racing.
- 10. Neck bracing recommended in all forms of racing.



Must have these 4 things

Chest Protection

Back Protection

Shoulder pads

Kidney protection

Optional

The upper body protection must cover all body areas shown in illustration. It will protect the driver in mid-body and back areas and be capable of resisting penetration and dissipating force of impacts while absorbing the shock of most blows. Typical motocross vests do not meet this rule.







# **GENERAL SNOWMOBILE REQUIREMENTS**

All snowmobiles in all classes must conform to all applicable rules in the ISR GENERAL RULES AND REGULATIONS section unless otherwise specified here.

# **DRIVE**

- 1. Full coverage Clutch Cover (Mandatory in all classes except Stock and Super Stock where it is recommended.) The clutch cover must conform to the rule for Modified Oval Sprint classes.
- 2.Rear of tunnel must be enclosed as specified above in Super Stock and Mod classes. Optional in stock classes.

#### **TRACK**

1. See specific classes for proper conforming legal tracks.

# SKI SUSPENSION AND STEERING

- 1. Leaf Spring Snowmobiles must have functional steel leaf springs.
- 2. Springs must be steel or OEM-for-the model if some other material.
- 3. IN ALL CLASSES: Offset ski stance not allowed unless OEM for the model.

# **FRAME AND BODY**

1. Maximum overall width of any snowmobile is 45 inches (outside of skis or body, whichever is wider).

#### **IGNITION AND ELECTRICAL**

- 1. Programmable ignition systems allowed in mod classes. Ignition reprogramming is not allowed in the staging area or on the racetrack.
- 2. A working taillight is required in Super Stock and Mod classes, recommended in Stock classes.

# **RACE NUMBER IDENTIFICATION**

1.Race number must be placed on both sides of hood in contrasting colors at least 4" high. Only one number may be displayed on the sled. If the sled is being raced by different drivers in different classes both must register using the same number.

# STOCK

If these rules do not specifically allow a change or modification, then it must be assumed that the change or modification is not allowed.

- 1. Any stock qualified, production LEAF SPRING MODEL 1985 or older snowmobile that was available for purchase by consumers is eligible. Some models could be deemed non-qualified if they are found to be well above other qualifying sleds in each class in performance in which case they would be required to run in Super Stock or Mod classes.
- 2. Entries will be segregated into classes based upon engine cooling (i.e., Fan, Free-air, Liquid).

# SUGGESTED CLASSES STOCK Single Cylinder STOCK 340 STOCK 500

#### **ENGINE**

- 1. The engine must be OEM-for-the model and year.
- 2. Engine, engine mounts and exhaust must remain in original OEM-for-the model locations (of the chassis).
- 3. No internal modifications allowed to the engine.
- 4. No external modifications allowed. Engine must maintain OEM-for-the model appearance.
- 5. Engine bore size may be increased to a maximum of 1mm over standard bore to compensate for cylinder wear or damage.
- 6. Aftermarket pistons allowed.
- 7. Intake concept (for the engine) must be maintained (i.e., piston port, reed valve, etc.)
- 8. Stock class sleds may use up to a 40 mm round slide carburetor.

Air intake silencers (air boxes) may be removed or modified.

- 9. Cooling system concept (for the engine) must be maintained and fully functioning (i.e., free-air, fan, etc.).
- 10. Must be naturally aspirated.
- 11. OEM-for-the-model exhaust system must be used and may not be modified. No wrapping or special coating of pipe allowed.
- 12. The only legal ignitions will be OEM 1985 and older. All ignitions must be derived from a stock qualified model 1985 and older, or a designated aftermarket replacement of the original component.
- 13. Programmable ignitions are not allowed.

#### DRIVE

1. Any snowmobile brand OEM or aftermarket primary clutch that was available in 1985 or previous allowed.

A newer clutch may be used if the exact model was available in 1985 or before. Example: New Comet 94c or 102c clutches are still produced but were available in 1985 and are legal.

- 2. Secondary clutch must be OEM-for the-model chassis.
- 3. Chain case must be OEM for model and year.
- 4. Any track drive shaft and track drive sprockets may be used.
- 5. For chassis without jackshaft, a jackshaft may not be added.
- 6. Jackshaft models must use OEM for the model jackshaft.
- 7. Brake components may be replaced but must be commercially available and not custom built.

#### **SKI SUSPENSION AND STEERING**

- 1. Steel skis from any qualified 1985 and older production snowmobile of any brand may be used. No aluminum, plastic, or aftermarket skis allowed. No pointed skis may be used, all ski loops and tips must be well padded.
- 2. Only round steel wear bars may be used (no carbides) with a maximum width of 1/2"
- 3. Leaf springs must be steel and functional.
- 4. Only oil filled shocks can be used on the skis. Shocks must mount in original position. (No Gas Shocks)
- 5. Steering column must be OEM-for-the model chassis.
- 6. The handlebars and/or handlebar mounting bracket may be replaced.
- 7. Handlebars may be modified or replaced with any commercially available handlebar. Hooks may be added.

#### TRACK SUSPENSION

- 1. Any track suspension from a stock qualified, 1985 or older model is allowed. Suspension must be used with no modification allowed. Marginal snow wheels can be added or deleted.
- 2. Remote Adjusters are not allowed

#### TRACK AND TRACTION

1. Any brand one-piece molded rubber track allowed must have been a Model produced in 1985 and prior. Track must fit within the confines of the tunnel without modification to track 3. The track must be used as produced.

by the molder of the track. No cutting or other modifications allowed. No "porting" of track allowed.

4. No studs or traction devices of any type allowed.

#### **FRAME AND BODY**

- 1. Frame must be OEM for the year and brand
- 2. No modifications allowed to frame.
- 3. Hood must be OEM-for-the-model.
- 4. Windshield may be modified, replaced, or removed.
- 5. Headlight must be taped or removed.
- 6. Any production fuel tank from any brand or model snowmobile may be used but must remain in original location for model. No aftermarket or custom fuel tanks allowed.
- 7. Seat must maintain an approximate stock appearance for the model. Seat must not be more than **4**" higher than original seat. Minimum seat thickness is 3 inches.

#### NOTICE

In stock and stock-based classes, no change or modification is allowed unless specifically allowed by these rules. If these rules do not specifically allow a change or modification, then it must be assumed that the change or modification is not allowed.

# **SUPER STOCK**

- 1. Any stock qualified LEAF SPRING MODEL 1985 or older machine is eligible.
- 2. Entries will be segregated into classes based upon engine cooling (i.e., Fan, Free-air, Liquid).

SUPER STOCK SUGGESTED CLASSES
SUPER STOCK 340
SUPER STOCK 500

# **ENGINE**

- 1. The engine must be OEM-for-the model and year.
- 2. Engine, engine mounts and exhaust must remain in original OEM locations for the chassis used in competition.
- 3. Any internal modifications allowed to the engine. Cylinder head hold down kits allowed. Heads may not be changed to accept hold down kit.
- 4. No external modifications allowed. Engine must maintain OEM-for-the model appearance. Engine components from other model snowmobiles may not be substituted unless they have identical part numbers.
- 5. Engine bore size may be increased by a maximum of 1mm over class limit for wear and damage.
- 6. Aftermarket pistons allowed.
- 7. Intake concept (for the engine) must be maintained (i.e., piston port, reed valve, etc.)
- 8. Any round slide carburetor up to 44 MM may be used. Air intake silencers (air boxes) may be removed or modified.
- 9. Cooling system concept (for the engine) must be maintained and fully functioning (i.e., free-air, fan, etc.).
- 10. Must be naturally aspirated.
- 11. OEM-for-the-model and year exhaust system must be used. Exhaust may be coated but coating must not cover exhaust to point where stock verification is not possible. Head pipes and exhaust chamber may be wrapped with heat barrier tape.
- 13. Wye Pipe, head pipe, diverging cone, center section, receding (converging) cone, external expansion chamber cover, internal stingers, stinger length, and exhaust outlet location may not be changed or altered.
- 12. Any 1985 and prior OEM ignition allowed.

# **DRIVE**

- 1. Any snowmobile brand OEM or aftermarket primary clutch allowed.
- 2. Any snowmobile brand OEM secondary clutch allowed. No roller secondary clutches allowed.
- 3. Chain case must be OEM may be used. Belt drive system not allowed.
- 4. Chain case may be moved up to 2 inches.
- 5. Any track drive shaft and track drive sprockets allowed.
- 6. Track drive shaft may be relocated a maximum distance of 2 inches.
- 7. For chassis without jackshaft, a jackshaft may not be added.
- 8. Jackshaft models may use any jackshaft.
- 9. Brake components may be replaced. Must be commercially available and not modified.

# SKI SUSPENSION AND STEERING

- 1. Any production or aftermarket steel or aluminum skis may be used.
- 2. Leaf springs must be steel and functional. Leaf spring minimum length: 20 inches.
- 3. Shock absorbers must be oil only, gas shock absorbers not allowed.
- 4. Spindles and cross member ends must be enclosed.
- 5. Ski spreaders allowed. Maximum increase 3 inches (each ski).
- 6. Any OEM or commercially available spindle is allowed. No modification to the spindle housing is allowed.
- 7. No Cobra skis allowed.
- 8. Steering column must be OEM-for-the model (chassis). The handlebars and/or handlebar mounting bracket may be modified or replaced.
- 9. Any commercially available handlebar allowed.

# TRACK SUSPENSION

- 1. Remote adjustors are not allowed.
- 2. Any OEM track suspension from a stock qualified, 1985 or older model is allowed. Original cleated track suspensions may be modified to fit required rubber tracks. Suspension limiting devices may be added.

  Wheels may be added, changed, or removed.

# TRACK AND TRACTION

- 1. Any commercially available one-piece molded rubber track allowed with a maximum lug depth or 1" Track must fit within the confines of the tunnel without modification to track.
- 2. The track must be used as produced by the molder of the track. No cutting or other modifications allowed. "Porting" of track not allowed.
- 3. Any stud may be used with a minimum tip angle of 60 degrees and a maximum height of 3/8" above the highest lug of the track.

#### FRAME AND BODY

- 1. Frame must be OEM for the year and brand.
- 2. Frame reinforcement allowed. Frame must maintain stock dimensions.
- 3. Hood must be OEM-for-the-model. Windshield may be modified, replaced, or removed.
- 4. Headlight must be taped or removed and blocked with like material.
- 5. Any fuel tank may be used but must remain in stock location
- 6. Any seat may be used but must remain in the original location. Seat must retain 3 inches of thickness.

# MOD

1. Any 1985 or older Stock Qualified leaf spring model allowed. Sled must maintain general "Vintage" appearance.

#### SUGGESTED CLASSES

MOD 340 F/A MOD 500 F/A MOD 340 L/C MOD 500 L/C

#### **ENGINE**

- 1. The engine and snowmobile must be of the same brand and of 1985 production or earlier.
- 2. Any internal or external modifications allowed to the engine.
- 3. Engine bore size may be increased up to class limit + up to 1mm over standard bore for wear and repair.
- 4. No stroker cranks or stroke change allowed.
- 5. Any snowmobile carburetor allowed. Fuel injection is not allowed.
- 6. Air intake silencers (air boxes) may be removed or modified.
- 7. Any exhaust allowed. A commercially available silencer is required.
- 8. Must be naturally aspirated.

# **DRIVE**

- 1. Any primary clutch allowed.
- 2. Any secondary clutch allowed. Roller secondary clutches allowed.
- 3. Any snowmobile chain case may be used. Chain case must retain a cover to protect driver from chain and sprockets. No open chain cases, or belt drive cases allowed.

- 4. Jackshaft installation allowed.
- 5. Any track drive shaft and track drive sprockets allowed.
- 6. Track drive shaft may be relocated
- 7. Brake components may be replaced. Must be commercially available and not modified.
- 8. If brakes are relocated to front drive shaft any external components must be properly shielded to avoid driver contact.

#### SKI SUSPENSION AND STEERING

- 1. Any steel or aluminum skis may be used.
- 2. Leaf springs must be steel and functional.
- 3. Ski spreaders allowed. Maximum increase 3 inches (each ski).
- 4. No Cobra skis allowed.
- 5. Any commercially available handlebar or steering column allowed.

# **TRACK SUSPENSION**

- 1. Any track suspension allowed.
- 2. Remote adjustors are not allowed.

#### TRACK AND TRACTION

- 1. Any commercially available one-piece molded rubber track allowed. Track must fit within the confines of the tunnel without modification to
- 2. The track must be used as produced by the molder of the track. No cutting or other modifications allowed. No "porting" of the track will be allowed.
- 3.Any stud may be used with a minimum tip angle of 60 degrees and a maximum height of 3/8" above the highest lug of the track.

# **FRAME AND BODY**

- 1. Reproduction chassis are allowed but must be built using exact measurements of bulkhead of the original production snowmobile.
- 2. Frame must be 1985 and older or a 1985 or older reproduction.
- 3. Frame reinforcement allowed.
- 4. Frame may be widened up to a 40" center-to-center carbide width.
- 5. Hood must be OEM for the brand and of 1985 style or older.
- 6. Windshield may be modified, replaced, or removed.
- 7. Headlight must be removed or taped.
- 8. Any fuel tank is allowed
- 9. Any seat allowed.

NO EXPRESS OR IMPLIED WARRANTY OF SAFETY SHALL RESULT FROM PUBLICATION OF OR COMPLIANCE WITH THESE RULES AND REGULATIONS. THEY ARE INTENDED AS A GUIDE FOR THE CONDUCT OF THE SPORT AND ARE IN NO WAY A GUARANTEE AGAINST INJURY OR DEATH TO SPECTATORS OR PARTICIPANTS.